

Product datasheet for RC214402L3

OriGene Technologies, Inc.

9620 Medical Center Drive, Ste 200 Rockville, MD 20850, US Phone: +1-888-267-4436 https://www.origene.com techsupport@origene.com EU: info-de@origene.com CN: techsupport@origene.cn

C17orf81 (ELP5) (NM_015362) Human Tagged Lenti ORF Clone

Product data:

Product Type: Expression Plasmids

Product Name: C17orf81 (ELP5) (NM_015362) Human Tagged Lenti ORF Clone

Tag: Myc-DDK
Symbol: C17orf81

Synonyms: C17orf81; DERP6; HSPC002; MST071; MSTP071

Mammalian Cell Puromycin

Selection:

Vector: pLenti-C-Myc-DDK-P2A-Puro (PS100092)

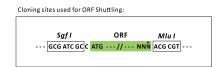
E. coli Selection: Chloramphenicol (34 ug/mL)

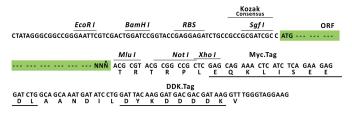
ORF Nucleotide The ORF insert of this clone is exactly the same as(RC214402).

Sequence:

Restriction Sites: Sgfl-Mlul

Cloning Scheme:





 $[\]ensuremath{^*}$ The last codon before the Stop codon of the ORF.

ACCN: NM_015362

ORF Size: 948 bp



C17orf81 (ELP5) (NM_015362) Human Tagged Lenti ORF Clone - RC214402L3

OTI Disclaimer: The molecular sequence of this clone aligns with the gene accession number as a point of

reference only. However, individual transcript sequences of the same gene can differ through naturally occurring variations (e.g. polymorphisms), each with its own valid existence. This clone is substantially in agreement with the reference, but a complete review of all prevailing

variants is recommended prior to use. More info

OTI Annotation: This clone was engineered to express the complete ORF with an expression tag. Expression

varies depending on the nature of the gene.

Components: The ORF clone is ion-exchange column purified and shipped in a 2D barcoded Matrix tube

containing 10ug of transfection-ready, dried plasmid DNA (reconstitute with 100 ul of water).

Reconstitution Method: 1. Centrifuge at 5,000xg for 5min.

2. Carefully open the tube and add 100ul of sterile water to dissolve the DNA.

3. Close the tube and incubate for 10 minutes at room temperature.

4. Briefly vortex the tube and then do a quick spin (less than 5000xg) to concentrate the liquid

at the bottom.

5. Store the suspended plasmid at -20°C. The DNA is stable for at least one year from date of

shipping when stored at -20°C.

RefSeq: <u>NM 015362.3</u>, <u>NP 056177.3</u>

RefSeq Size: 1437 bp
RefSeq ORF: 951 bp
Locus ID: 23587
UniProt ID: Q8TE02

Cytogenetics: 17p13.1

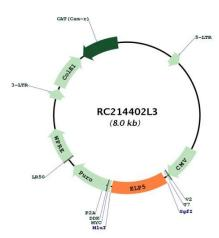
MW: 34.9 kDa

Gene Summary: Acts as subunit of the RNA polymerase II elongator complex, which is a histone

acetyltransferase component of the RNA polymerase II (Pol II) holoenzyme and is involved in transcriptional elongation. Elongator may play a role in chromatin remodeling and is involved in acetylation of histones H3 and probably H4. Involved in cell migration (By similarity). May be involved in TP53-mediated transcriptional regulation.[UniProtKB/Swiss-Prot Function]



Product images:



Circular map for RC214402L3