

Product datasheet for RC214251L2

UHRF1 (NM_013282) Human Tagged Lenti ORF Clone

Product data:

Product Type:

Product Name:

Tag:

Symbol:

Synonyms:

Selection: Vector:

Mammalian Cell

Expression Plasmids UHRF1 (NM 013282) Human Tagged Lenti ORF Clone mGFP UHRF1 hNP95; hUHRF1; huNp95; ICBP90; Np95; RNF106; TDRD22 None

pLenti-C-mGFP (PS100071)

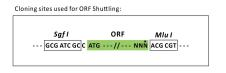
E. coli Selection: Chloramphenicol (34 ug/mL)

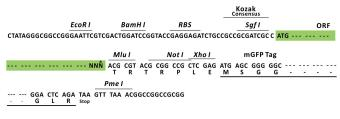
The ORF insert of this clone is exactly the same as(RC214251).

Restriction Sites: Sgfl-Mlul

Cloning Scheme:

ORF Nucleotide Sequence:





* The last codon before the Stop codon of the ORF.

ACCN: **ORF Size:** NM_013282 2418 bp

OriGene Technologies, Inc.

9620 Medical Center Drive, Ste 200 Rockville, MD 20850, US Phone: +1-888-267-4436 https://www.origene.com techsupport@origene.com EU: info-de@origene.com CN: techsupport@origene.cn



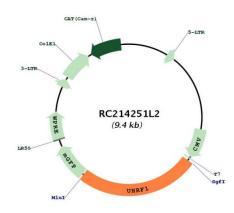
This product is to be used for laboratory only. Not for diagnostic or therapeutic use. ©2024 OriGene Technologies, Inc., 9620 Medical Center Drive, Ste 200, Rockville, MD 20850, US

	(NM_013282) Human Tagged Lenti ORF Clone – RC214251L2
OTI Disclaimer:	The molecular sequence of this clone aligns with the gene accession number as a point of reference only. However, individual transcript sequences of the same gene can differ through naturally occurring variations (e.g. polymorphisms), each with its own valid existence. This clone is substantially in agreement with the reference, but a complete review of all prevailing variants is recommended prior to use. <u>More info</u>
OTI Annotation:	This clone was engineered to express the complete ORF with an expression tag. Expression varies depending on the nature of the gene.
Components:	The ORF clone is ion-exchange column purified and shipped in a 2D barcoded Matrix tube containing 10ug of transfection-ready, dried plasmid DNA (reconstitute with 100 ul of water).
Reconstitution Method:	 Centrifuge at 5,000xg for 5min. Carefully open the tube and add 100ul of sterile water to dissolve the DNA. Close the tube and incubate for 10 minutes at room temperature. Briefly vortex the tube and then do a quick spin (less than 5000xg) to concentrate the liquid at the bottom. Store the suspended plasmid at -20°C. The DNA is stable for at least one year from date of shipping when stored at -20°C.
Note:	Plasmids are not sterile. For experiments where strict sterility is required, filtration with 0.22um filter is required.
RefSeq:	<u>NM 013282.3</u>
RefSeq Size:	4086 bp
RefSeq ORF:	2421 bp
Locus ID:	29128
UniProt ID:	<u>Q96T88</u>
Cytogenetics:	19p13.3
Domains:	UBQ, RING, PHD, SRA
Protein Families:	Druggable Genome, Transcription Factors
MW:	90.9 kDa
Gene Summary:	This gene encodes a member of a subfamily of RING-finger type E3 ubiquitin ligases. The protein binds to specific DNA sequences, and recruits a histone deacetylase to regulate gene expression. Its expression peaks at late G1 phase and continues during G2 and M phases of the cell cycle. It plays a major role in the G1/S transition by regulating topoisomerase llalpha and retinoblastoma gene expression, and functions in the p53-dependent DNA damage checkpoint. It is regarded as a hub protein for the integration of epigenetic information. This gene is up-regulated in various cancers, and it is therefore considered to be a therapeutic target. Multiple transcript variants encoding different isoforms have been found for this gene.

A related pseudogene exists on chromosome 12. [provided by RefSeq, Feb 2014]

This product is to be used for laboratory only. Not for diagnostic or therapeutic use. ©2024 OriGene Technologies, Inc., 9620 Medical Center Drive, Ste 200, Rockville, MD 20850, US

Product images:



Circular map for RC214251L2

This product is to be used for laboratory only. Not for diagnostic or therapeutic use. ©2024 OriGene Technologies, Inc., 9620 Medical Center Drive, Ste 200, Rockville, MD 20850, US