

Product datasheet for RC214147L1

OriGene Technologies, Inc.

9620 Medical Center Drive, Ste 200 Rockville, MD 20850, US Phone: +1-888-267-4436 https://www.origene.com techsupport@origene.com EU: info-de@origene.com CN: techsupport@origene.cn

C5ORF33 (NADK2) (NM_001085411) Human Tagged Lenti ORF Clone

Product data:

Product Type: Expression Plasmids

Product Name: C5ORF33 (NADK2) (NM_001085411) Human Tagged Lenti ORF Clone

Tag: Myc-DDK Symbol: C5ORF33

Synonyms: C5orf33; DECRD; MNADK; NADKD1

Mammalian Cell None

Selection:

Vector:pLenti-C-Myc-DDK (PS100064)E. coli Selection:Chloramphenicol (34 ug/mL)

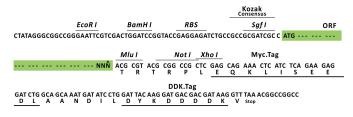
ORF Nucleotide The ORF insert of this clone is exactly the same as(RC214147).

Sequence:

Restriction Sites: Sgfl-Mlul

Cloning Scheme:





^{*} The last codon before the Stop codon of the ORF

ACCN: NM_001085411

ORF Size: 1326 bp





C5ORF33 (NADK2) (NM_001085411) Human Tagged Lenti ORF Clone - RC214147L1

OTI Disclaimer: The molecular sequence of this clone aligns with the gene accession number as a point of

reference only. However, individual transcript sequences of the same gene can differ through naturally occurring variations (e.g. polymorphisms), each with its own valid existence. This clone is substantially in agreement with the reference, but a complete review of all prevailing

variants is recommended prior to use. More info

OTI Annotation: This clone was engineered to express the complete ORF with an expression tag. Expression

varies depending on the nature of the gene.

Components: The ORF clone is ion-exchange column purified and shipped in a 2D barcoded Matrix tube

containing 10ug of transfection-ready, dried plasmid DNA (reconstitute with 100 ul of water).

Reconstitution Method: 1. Centrifuge at 5,000xg for 5min.

2. Carefully open the tube and add 100ul of sterile water to dissolve the DNA.

3. Close the tube and incubate for 10 minutes at room temperature.

4. Briefly vortex the tube and then do a quick spin (less than 5000xg) to concentrate the liquid

at the bottom.

49.3 kDa

5. Store the suspended plasmid at -20°C. The DNA is stable for at least one year from date of

shipping when stored at -20°C.

RefSeq: <u>NM 001085411.1</u>

 RefSeq Size:
 3898 bp

 RefSeq ORF:
 1329 bp

 Locus ID:
 133686

 UniProt ID:
 Q4G0N4

 Cytogenetics:
 5p13.2

MW:

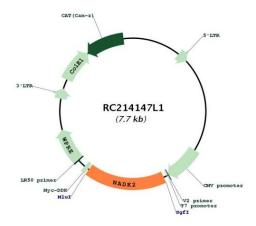
Gene Summary: This gene encodes a mitochondrial kinase that catalyzes the phosphorylation of NAD to yield

NADP. Mutations in this gene result in 2,4-dienoyl-CoA reductase deficiency. Alternative

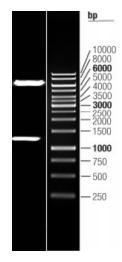
splicing results in multiple transcript variants. [provided by RefSeq, Oct 2014]



Product images:



Circular map for RC214147L1



Double digestion of RC214147L1 using Sgfl and Mlul