

## Product datasheet for RC214099L4

#### OriGene Technologies, Inc.

9620 Medical Center Drive, Ste 200 Rockville, MD 20850, US Phone: +1-888-267-4436 https://www.origene.com techsupport@origene.com EU: info-de@origene.com CN: techsupport@origene.cn

## Attractin (ATRN) (NM\_139321) Human Tagged Lenti ORF Clone

#### **Product data:**

**Product Type:** Expression Plasmids

Product Name: Attractin (ATRN) (NM\_139321) Human Tagged Lenti ORF Clone

Tag: mGFP

Symbol: Attractin

Synonyms: DPPT-L; MGCA

Mammalian Cell Puromycin

Selection:

Vector: pLenti-C-mGFP-P2A-Puro (PS100093)

E. coli Selection: Chloramphenicol (34 ug/mL)

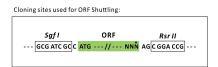
ORF Nucleotide

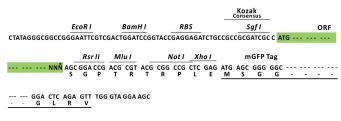
The ORF insert of this clone is exactly the same as(RC214099).

Sequence:

**Restriction Sites:** Sgfl-Rsrll

**Cloning Scheme:** 





<sup>\*</sup> The last codon before the Stop codon of the ORF

**ACCN:** NM\_139321

ORF Size: 4287 bp





### Attractin (ATRN) (NM\_139321) Human Tagged Lenti ORF Clone - RC214099L4

**OTI Disclaimer:** The molecular sequence of this clone aligns with the gene accession number as a point of

reference only. However, individual transcript sequences of the same gene can differ through naturally occurring variations (e.g. polymorphisms), each with its own valid existence. This clone is substantially in agreement with the reference, but a complete review of all prevailing

variants is recommended prior to use. More info

**OTI Annotation:** This clone was engineered to express the complete ORF with an expression tag. Expression

varies depending on the nature of the gene.

**Components:** The ORF clone is ion-exchange column purified and shipped in a 2D barcoded Matrix tube

containing 10ug of transfection-ready, dried plasmid DNA (reconstitute with 100 ul of water).

**Reconstitution Method:** 1. Centrifuge at 5,000xg for 5min.

2. Carefully open the tube and add 100ul of sterile water to dissolve the DNA.

3. Close the tube and incubate for 10 minutes at room temperature.

4. Briefly vortex the tube and then do a quick spin (less than 5000xg) to concentrate the liquid

at the bottom.

5. Store the suspended plasmid at -20°C. The DNA is stable for at least one year from date of

shipping when stored at -20°C.

**RefSeq:** <u>NM 139321.1</u>

 RefSeq Size:
 8645 bp

 RefSeq ORF:
 4290 bp

 Locus ID:
 8455

 UniProt ID:
 075882

**Cytogenetics:** 20p13

**Domains:** CUB, CLECT, EGF Lam, PSI, PSI, EGF, Kelch

**Protein Families:** Druggable Genome, Secreted Protein, Transmembrane

**MW:** 158.4 kDa

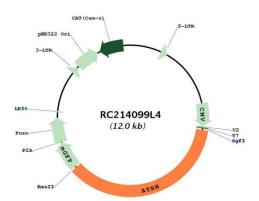
**Gene Summary:** This gene encodes both membrane-bound and secreted protein isoforms. A membrane-

bound isoform exhibits sequence similarity with the mouse mahogany protein, a receptor involved in controlling obesity. A secreted isoform is involved in the initial immune cell clustering during inflammatory responses that may regulate the chemotactic activity of

chemokines. [provided by RefSeq, Apr 2016]



# **Product images:**



Circular map for RC214099L4