

Product datasheet for RC214074L3

OriGene Technologies, Inc.

9620 Medical Center Drive, Ste 200 Rockville, MD 20850, US Phone: +1-888-267-4436 https://www.origene.com techsupport@origene.com EU: info-de@origene.com CN: techsupport@origene.cn

PRMT1 (NM 198319) Human Tagged Lenti ORF Clone

Product data:

Product Type: Expression Plasmids

Product Name: PRMT1 (NM_198319) Human Tagged Lenti ORF Clone

Tag: Myc-DDK
Symbol: PRMT1

Synonyms: 6720434D09Rik; ANM1; arginine N-methyltransferase 1; AW214366; HCP1; heterogeneous

nuclear ribonucleoproteins methyltransferase-like 2; HRMT1L2; Hrmt1l2; IR1B4; Mrmt1;

OTTMUSP00000022387; protein arginine N-methyltransferase 1

Mammalian Cell

Selection:

Puromycin

Vector: pLenti-C-Myc-DDK-P2A-Puro (PS100092)

E. coli Selection: Chloramphenicol (34 ug/mL)

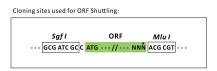
ORF Nucleotide

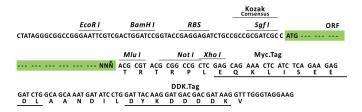
Sequence:

The ORF insert of this clone is exactly the same as(RC214074).

Restriction Sites: Sgfl-Mlul

Cloning Scheme:





^{*} The last codon before the Stop codon of the ORF

ACCN: NM_198319





PRMT1 (NM_198319) Human Tagged Lenti ORF Clone - RC214074L3

ORF Size: 1041 bp

OTI Disclaimer: The molecular sequence of this clone aligns with the gene accession number as a point of

reference only. However, individual transcript sequences of the same gene can differ through naturally occurring variations (e.g. polymorphisms), each with its own valid existence. This clone is substantially in agreement with the reference, but a complete review of all prevailing

variants is recommended prior to use. More info

OTI Annotation: This clone was engineered to express the complete ORF with an expression tag. Expression

varies depending on the nature of the gene.

Components: The ORF clone is ion-exchange column purified and shipped in a 2D barcoded Matrix tube

containing 10ug of transfection-ready, dried plasmid DNA (reconstitute with 100 ul of water).

Reconstitution Method: 1. Centrifuge at 5,000xg for 5min.

2. Carefully open the tube and add 100ul of sterile water to dissolve the DNA.

3. Close the tube and incubate for 10 minutes at room temperature.

4. Briefly vortex the tube and then do a quick spin (less than 5000xg) to concentrate the liquid

at the bottom.

5. Store the suspended plasmid at -20°C. The DNA is stable for at least one year from date of

shipping when stored at -20°C.

RefSeq: <u>NM 198319.1</u>

RefSeq Size: 1435 bp
RefSeq ORF: 1043 bp
Locus ID: 3276

Cytogenetics: 19q13.33 **MW:** 42.3 kDa

Gene Summary: This gene encodes a member of the protein arginine N-methyltransferase (PRMT) family.

Post-translational modification of target proteins by PRMTs plays an important regulatory

role in many biological processes, whereby PRMTs methylate arginine residues by

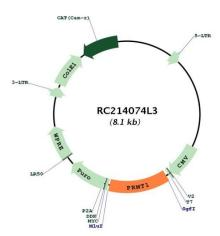
transferring methyl groups from S-adenosyl-L-methionine to terminal guanidino nitrogen atoms. The encoded protein is a type I PRMT and is responsible for the majority of cellular arginine methylation activity. Increased expression of this gene may play a role in many types of cancer. Alternatively spliced transcript variants encoding multiple isoforms have been

observed for this gene, and a pseudogene of this gene is located on the long arm of

chromosome 5. [provided by RefSeq, Dec 2011]



Product images:



Circular map for RC214074L3