

# Product datasheet for RC213858L4

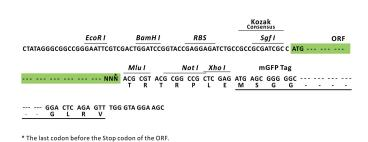
## STAT1 (NM\_007315) Human Tagged Lenti ORF Clone

## **Product data:**

#### OriGene Technologies, Inc.

9620 Medical Center Drive, Ste 200 Rockville, MD 20850, US Phone: +1-888-267-4436 https://www.origene.com techsupport@origene.com EU: info-de@origene.com CN: techsupport@origene.cn

Product Type:	Expression Plasmids
Product Name:	STAT1 (NM_007315) Human Tagged Lenti ORF Clone
Tag:	mGFP
Symbol:	STAT1
Synonyms:	CANDF7; IMD31A; IMD31B; IMD31C; ISGF-3; STAT91
Mammalian Cell Selection:	Puromycin
Vector:	pLenti-C-mGFP-P2A-Puro (PS100093)
E. coli Selection:	Chloramphenicol (34 ug/mL)
ORF Nucleotide Sequence:	The ORF insert of this clone is exactly the same as(RC213858).
<b>Restriction Sites:</b>	Sgfl-Mlul
Cloning Scheme:	Cloning sites used for ORF Shuttling:          Sgf I       ORF       Miu I          GCG ATC GC[C       ATG//       NNN



ACCN: ORF Size: NM\_007315 2250 bp



View online »

This product is to be used for laboratory only. Not for diagnostic or therapeutic use. ©2023 OriGene Technologies, Inc., 9620 Medical Center Drive, Ste 200, Rockville, MD 20850, US

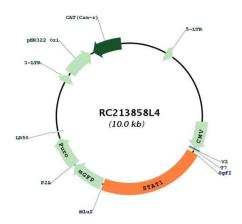
<b>GRIGENE</b> STAT1 (NM_007315) Human Tagged Lenti ORF Clone – RC213858L4	
OTI Disclaimer:	Due to the inherent nature of this plasmid, standard methods to replicate additional amounts of DNA in E. coli are highly likely to result in mutations and/or rearrangements. Therefore, OriGene does not guarantee the capability to replicate this plasmid DNA. Additional amounts of DNA can be purchased from OriGene with batch-specific, full-sequence verification at a reduced cost. Please contact our customer care team at <u>custsupport@origene.com</u> or by calling 301.340.3188 option 3 for pricing and delivery.
	The molecular sequence of this clone aligns with the gene accession number as a point of reference only. However, individual transcript sequences of the same gene can differ through naturally occurring variations (e.g. polymorphisms), each with its own valid existence. This clone is substantially in agreement with the reference, but a complete review of all prevailing variants is recommended prior to use. <u>More info</u>
OTI Annotation:	This clone was engineered to express the complete ORF with an expression tag. Expression varies depending on the nature of the gene.
Components:	The ORF clone is ion-exchange column purified and shipped in a 2D barcoded Matrix tube containing 10ug of transfection-ready, dried plasmid DNA (reconstitute with 100 ul of water).
Reconstitution Method:	<ol> <li>Centrifuge at 5,000xg for 5min.</li> <li>Carefully open the tube and add 100ul of sterile water to dissolve the DNA.</li> <li>Close the tube and incubate for 10 minutes at room temperature.</li> <li>Briefly vortex the tube and then do a quick spin (less than 5000xg) to concentrate the liquid at the bottom.</li> <li>Store the suspended plasmid at -20°C. The DNA is stable for at least one year from date of shipping when stored at -20°C.</li> </ol>
RefSeq:	<u>NM 007315.2</u>
RefSeq Size:	4157 bp
RefSeq ORF:	2253 bp
Locus ID:	6772
UniProt ID:	<u>P42224</u>
Cytogenetics:	2q32.2
Domains:	SH2, STAT
Protein Families:	Druggable Genome, Transcription Factors
Protein Pathways:	Chemokine signaling pathway, Jak-STAT signaling pathway, Pancreatic cancer, Pathways in cancer, Toll-like receptor signaling pathway
MW:	87.2 kDa

This product is to be used for laboratory only. Not for diagnostic or therapeutic use. ©2023 OriGene Technologies, Inc., 9620 Medical Center Drive, Ste 200, Rockville, MD 20850, US

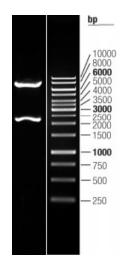
### STAT1 (NM\_007315) Human Tagged Lenti ORF Clone – RC213858L4

Gene Summary:The protein encoded by this gene is a member of the STAT protein family. In response to<br/>cytokines and growth factors, STAT family members are phosphorylated by the receptor<br/>associated kinases, and then form homo- or heterodimers that translocate to the cell nucleus<br/>where they act as transcription activators. The protein encoded by this gene can be activated<br/>by various ligands including interferon-alpha, interferon-gamma, EGF, PDGF and IL6. This<br/>protein mediates the expression of a variety of genes, which is thought to be important for<br/>cell viability in response to different cell stimuli and pathogens. The protein plays an<br/>important role in immune responses to viral, fungal and mycobacterial pathogens. Mutations<br/>in this gene are associated with Immunodeficiency 31B, 31A, and 31C. [provided by RefSeq,<br/>Jun 2020]

## **Product images:**



Circular map for RC213858L4



Double digestion of RC213858L4 using Sgfl and Mlul

This product is to be used for laboratory only. Not for diagnostic or therapeutic use. ©2023 OriGene Technologies, Inc., 9620 Medical Center Drive, Ste 200, Rockville, MD 20850, US