

Product datasheet for RC213732

OSBPL3 (NM_145321) Human Tagged ORF Clone

Product data:

Product Type: Expression Plasmids

Product Name: OSBPL3 (NM_145321) Human Tagged ORF Clone

Tag: Myc-DDK
Symbol: OSBPL3

Synonyms: ORP-3; ORP3; OSBP3

Mammalian Cell Neomycin

Selection:


Vector:pCMV6-Entry (PS100001)E. coli Selection:Kanamycin (25 ug/mL)

Restriction Sites: Sgfl-Mlul

Cloning Scheme:

Cloning sites used for ORF Shuttling:





GAT CTG GCA GCA AAT GAT ATC CTG GAT TAC AAG GAT GAC GAC GAT AAG GTT TAA ACGGCCGGCCC

D L A A N D I L D Y K D D D K V stop

ACCN: NM_145321

ORF Size: 2553 bp



OriGene Technologies, Inc. 9620 Medical Center Drive, Ste 200

CN: techsupport@origene.cn

Rockville, MD 20850, US Phone: +1-888-267-4436 https://www.origene.com techsupport@origene.com EU: info-de@origene.com

^{*} The last codon before the Stop codon of the ORF



OTI Disclaimer:

Due to the inherent nature of this plasmid, standard methods to replicate additional amounts of DNA in E. coli are highly likely to result in mutations and/or rearrangements. Therefore, OriGene does not guarantee the capability to replicate this plasmid DNA. Additional amounts of DNA can be purchased from OriGene with batch-specific, full-sequence verification at a reduced cost. Please contact our customer care team at customercom or by calling 301.340.3188 option 3 for pricing and delivery.

The molecular sequence of this clone aligns with the gene accession number as a point of reference only. However, individual transcript sequences of the same gene can differ through naturally occurring variations (e.g. polymorphisms), each with its own valid existence. This clone is substantially in agreement with the reference, but a complete review of all prevailing variants is recommended prior to use. <u>More info</u>

OTI Annotation:

This clone was engineered to express the complete ORF with an expression tag. Expression varies depending on the nature of the gene.

Components:

The ORF clone is ion-exchange column purified and shipped in a 2D barcoded Matrix tube containing 10ug of transfection-ready, dried plasmid DNA (reconstitute with 100 ul of water).

Reconstitution Method:

- 1. Centrifuge at 5,000xg for 5min.
- 2. Carefully open the tube and add 100ul of sterile water to dissolve the DNA.
- 3. Close the tube and incubate for 10 minutes at room temperature.
- 4. Briefly vortex the tube and then do a quick spin (less than 5000xg) to concentrate the liquid at the bottom.
- 5. Store the suspended plasmid at -20°C. The DNA is stable for at least one year from date of shipping when stored at -20°C.

RefSeq: <u>NM 145321.2</u>

 RefSeq Size:
 6622 bp

 RefSeq ORF:
 2556 bp

 Locus ID:
 26031

 UniProt ID:
 Q9H4L5

 Cytogenetics:
 7p15.3

Domains: Oxysterol_BP, PH

MW: 97.1 kDa

Gene Summary: This gene encodes a member of the oxysterol-binding protein (OSBP) family, a group of

intracellular lipid receptors. Most members contain an N-terminal pleckstrin homology domain and a highly conserved C-terminal OSBP-like sterol-binding domain. The encoded

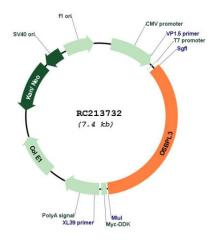
protein is involved in the regulation of cell adhesion and organization of the actin

cytoskeleton. Alternative splicing results in multiple transcript variants. [provided by RefSeq,


Aug 2013]



Product images:



Circular map for RC213732



Coomassie blue staining of purified OSBPL3 protein (Cat# [TP313732]). The protein was produced from HEK293T cells transfected with OSBPL3 cDNA clone (Cat# RC213732) using MegaTran 2.0 (Cat# [TT210002]).