

Product datasheet for RC213625L2

OriGene Technologies, Inc.

9620 Medical Center Drive, Ste 200 Rockville, MD 20850, US Phone: +1-888-267-4436 https://www.origene.com techsupport@origene.com EU: info-de@origene.com CN: techsupport@origene.cn

Syndecan 3 (SDC3) (NM_014654) Human Tagged Lenti ORF Clone

Product data:

Product Type: Expression Plasmids

Product Name: Syndecan 3 (SDC3) (NM_014654) Human Tagged Lenti ORF Clone

Tag: mGFP

Symbol: Syndecan 3

Synonyms: SDCN; SYND3

Mammalian Cell None

Selection:

Vector: pLenti-C-mGFP (PS100071)

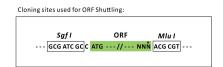
E. coli Selection: Chloramphenicol (34 ug/mL)

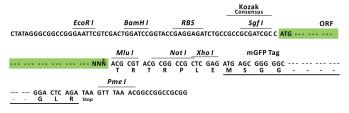
ORF Nucleotide The ORF insert of this clone is exactly the same as(RC213625).

Sequence:

Restriction Sites: Sgfl-Mlul

Cloning Scheme:



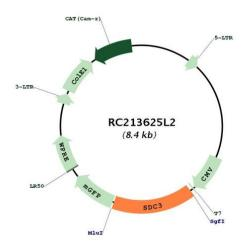


^{*} The last codon before the Stop codon of the ORF.





Plasmid Map:



ACCN: NM_014654 **ORF Size:** 1326 bp

OTI Disclaimer:

Due to the inherent nature of this plasmid, standard methods to replicate additional amounts of DNA in E. coli are highly likely to result in mutations and/or rearrangements. Therefore, OriGene does not guarantee the capability to replicate this plasmid DNA. Additional amounts of DNA can be purchased from OriGene with batch-specific, full-sequence verification at a reduced cost. Please contact our customer care team at custsupport@origene.com or by calling 301.340.3188 option 3 for pricing and delivery.

The molecular sequence of this clone aligns with the gene accession number as a point of reference only. However, individual transcript sequences of the same gene can differ through naturally occurring variations (e.g. polymorphisms), each with its own valid existence. This clone is substantially in agreement with the reference, but a complete review of all prevailing variants is recommended prior to use. <u>More info</u>

OTI Annotation:

This clone was engineered to express the complete ORF with an expression tag. Expression

varies depending on the nature of the gene.

Components:

The ORF clone is ion-exchange column purified and shipped in a 2D barcoded Matrix tube containing 10ug of transfection-ready, dried plasmid DNA (reconstitute with 100 ul of water).



Reconstitution Method: 1. Centrifuge at 5,000xg for 5min.

2. Carefully open the tube and add 100ul of sterile water to dissolve the DNA.

3. Close the tube and incubate for 10 minutes at room temperature.

4. Briefly vortex the tube and then do a quick spin (less than 5000xg) to concentrate the liquid

at the bottom.

5. Store the suspended plasmid at -20°C. The DNA is stable for at least one year from date of

shipping when stored at -20°C.

RefSeq: <u>NM 014654.2</u>

 RefSeq Size:
 1463 bp

 RefSeq ORF:
 1329 bp

 Locus ID:
 9672

 UniProt ID:
 075056

Cytogenetics: 1p35.2

Protein Families: Transmembrane

Protein Pathways: Cell adhesion molecules (CAMs), ECM-receptor interaction

MW: 45.3 kDa

Gene Summary: The protein encoded by this gene belongs to the syndecan proteoglycan family. It may play a

role in the organization of cell shape by affecting the actin cytoskeleton, possibly by

transferring signals from the cell surface in a sugar-dependent mechanism. Allelic variants of

this gene have been associated with obesity. [provided by RefSeq, Oct 2009]