

Product datasheet for RC213229L4

OriGene Technologies, Inc. 9620 Medical Center Drive, Ste 200 Rockville, MD 20850 LIS

Rockville, MD 20850, US Phone: +1-888-267-4436 https://www.origene.com techsupport@origene.com EU: info-de@origene.com CN: techsupport@origene.cn

PAIP2 (NM_001033112) Human Tagged Lenti ORF Clone

Product data:

Product Type: Expression Plasmids

Product Name: PAIP2 (NM_001033112) Human Tagged Lenti ORF Clone

Tag: mGFP Symbol: PAIP2

Synonyms: PAIP-2; PAIP2A

Mammalian Cell Puromycin

Selection:

Vector: pLenti-C-mGFP-P2A-Puro (PS100093)

Sgfl-Mlul

E. coli Selection: Chloramphenicol (34 ug/mL)

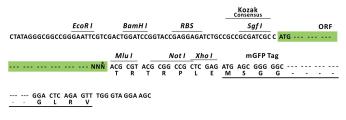
ORF Nucleotide The ORF insert of this clone is exactly the same as(RC213229).

Sequence:

Restriction Sites:

Cloning Scheme:





^{*} The last codon before the Stop codon of the ORF

ACCN: NM_001033112

ORF Size: 381 bp





PAIP2 (NM_001033112) Human Tagged Lenti ORF Clone - RC213229L4

OTI Disclaimer: The molecular sequence of this clone aligns with the gene accession number as a point of

reference only. However, individual transcript sequences of the same gene can differ through naturally occurring variations (e.g. polymorphisms), each with its own valid existence. This clone is substantially in agreement with the reference, but a complete review of all prevailing

variants is recommended prior to use. More info

OTI Annotation: This clone was engineered to express the complete ORF with an expression tag. Expression

varies depending on the nature of the gene.

Components: The ORF clone is ion-exchange column purified and shipped in a 2D barcoded Matrix tube

containing 10ug of transfection-ready, dried plasmid DNA (reconstitute with 100 ul of water).

Reconstitution Method: 1. Centrifuge at 5,000xg for 5min.

2. Carefully open the tube and add 100ul of sterile water to dissolve the DNA.

3. Close the tube and incubate for 10 minutes at room temperature.

4. Briefly vortex the tube and then do a quick spin (less than 5000xg) to concentrate the liquid

at the bottom.

5. Store the suspended plasmid at -20°C. The DNA is stable for at least one year from date of

shipping when stored at -20°C.

RefSeq: <u>NM 001033112.1, NP 001028284.1</u>

RefSeq Size:1532 bpRefSeq ORF:384 bpLocus ID:51247UniProt ID:Q9BPZ3

Cytogenetics: 5q31.2 MW: 15 kDa

Gene Summary: Acts as a repressor in the regulation of translation initiation of poly(A)-containing mRNAs. Its

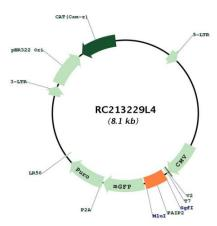
inhibitory activity on translation is mediated via its action on PABPC1. Displaces the

interaction of PABPC1 with poly(A) RNA and competes with PAIP1 for binding to PABPC1. Its association with PABPC1 results in disruption of the cytoplasmic poly(A) RNP structure

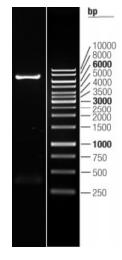
organization.[UniProtKB/Swiss-Prot Function]



Product images:



Circular map for RC213229L4



Double digestion of RC213229L4 using Sgfl and Mlul