

Product datasheet for RC213142L1

OriGene Technologies, Inc.

9620 Medical Center Drive, Ste 200 Rockville, MD 20850, US Phone: +1-888-267-4436 https://www.origene.com techsupport@origene.com EU: info-de@origene.com CN: techsupport@origene.cn

Tubulin Polymerization Promoting Protein (TPPP) (NM_007030) Human Tagged Lenti ORF Clone

Product data:

Product Type: Expression Plasmids

Product Name: Tubulin Polymerization Promoting Protein (TPPP) (NM_007030) Human Tagged Lenti ORF

Clone

Tag: Myc-DDK

Symbol: Tubulin Polymerization Promoting Protein

Synonyms: p24; p25; p25alpha; TPPP/p25; TPPP1

Mammalian Cell

Selection:

None

Vector:pLenti-C-Myc-DDK (PS100064)E. coli Selection:Chloramphenicol (34 ug/mL)

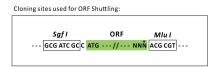
ORF Nucleotide

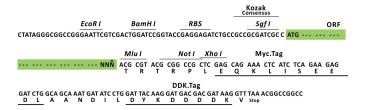
The ORF insert of this clone is exactly the same as(RC213142).

Sequence:

Restriction Sites: Sgfl-Mlul

Cloning Scheme:





 $[\]ensuremath{^*}$ The last codon before the Stop codon of the ORF.

ACCN: NM 007030





Tubulin Polymerization Promoting Protein (TPPP) (NM_007030) Human Tagged Lenti ORF Clone – RC213142L1

ORF Size: 657 bp

OTI Disclaimer: The molecular sequence of this clone aligns with the gene accession number as a point of

reference only. However, individual transcript sequences of the same gene can differ through naturally occurring variations (e.g. polymorphisms), each with its own valid existence. This clone is substantially in agreement with the reference, but a complete review of all prevailing

variants is recommended prior to use. More info

OTI Annotation: This clone was engineered to express the complete ORF with an expression tag. Expression

varies depending on the nature of the gene.

Components: The ORF clone is ion-exchange column purified and shipped in a 2D barcoded Matrix tube

containing 10ug of transfection-ready, dried plasmid DNA (reconstitute with 100 ul of water).

Reconstitution Method: 1. Centrifuge at 5,000xg for 5min.

2. Carefully open the tube and add 100ul of sterile water to dissolve the DNA.

3. Close the tube and incubate for 10 minutes at room temperature.

4. Briefly vortex the tube and then do a quick spin (less than 5000xg) to concentrate the liquid

at the bottom.

5. Store the suspended plasmid at -20°C. The DNA is stable for at least one year from date of

shipping when stored at -20°C.

RefSeq: <u>NM 007030.1</u>

 RefSeq Size:
 6039 bp

 RefSeq ORF:
 660 bp

 Locus ID:
 11076

 UniProt ID:
 094811

 Cytogenetics:
 5p15.33

MW: 23.7 kDa

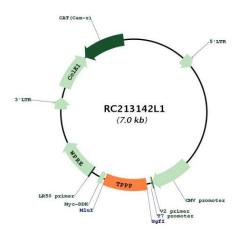
Gene Summary: May play a role in the polymerization of tubulin into microtubules, microtubule bundling and

the stabilization of existing microtubules, thus maintaining the integrity of the microtubule network. May play a role in mitotic spindle assembly and nuclear envelope breakdown.

[UniProtKB/Swiss-Prot Function]



Product images:



Circular map for RC213142L1