

Product datasheet for RC212555

KChIP2 (KCNIP2) (NM_173195) Human Tagged ORF Clone

Product data:

Product Type: Expression Plasmids

Product Name: KChIP2 (KCNIP2) (NM_173195) Human Tagged ORF Clone

Tag: Myc-DDK
Symbol: KChIP2
Synonyms: KCHIP2
Mammalian Cell Neomycin

Selection:


Vector: pCMV6-Entry (PS100001)

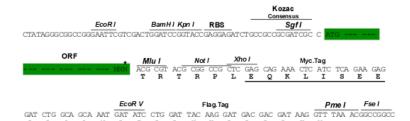
E. coli Selection: Kanamycin (25 ug/mL)

Restriction Sites: Sgfl-Mlul

Cloning Scheme:

Cloning sites used for ORF Shuttling:





^{*} The last codon before the Stop codon of the ORF

ACCN: NM_173195

ORF Size: 660 bp



OriGene Technologies, Inc. 9620 Medical Center Drive, Ste 200

CN: techsupport@origene.cn

Rockville, MD 20850, US Phone: +1-888-267-4436 https://www.origene.com techsupport@origene.com EU: info-de@origene.com

KChIP2 (KCNIP2) (NM_173195) Human Tagged ORF Clone - RC212555

OTI Disclaimer: The molecular sequence of this clone aligns with the gene accession number as a point of

reference only. However, individual transcript sequences of the same gene can differ through naturally occurring variations (e.g. polymorphisms), each with its own valid existence. This clone is substantially in agreement with the reference, but a complete review of all prevailing

variants is recommended prior to use. More info

OTI Annotation: This clone was engineered to express the complete ORF with an expression tag. Expression

varies depending on the nature of the gene.

Components: The ORF clone is ion-exchange column purified and shipped in a 2D barcoded Matrix tube

containing 10ug of transfection-ready, dried plasmid DNA (reconstitute with 100 ul of water).

Reconstitution Method: 1. Centrifuge at 5,000xg for 5min.

2. Carefully open the tube and add 100ul of sterile water to dissolve the DNA.

3. Close the tube and incubate for 10 minutes at room temperature.

4. Briefly vortex the tube and then do a quick spin (less than 5000xg) to concentrate the liquid

at the bottom.

5. Store the suspended plasmid at -20°C. The DNA is stable for at least one year from date of

shipping when stored at -20°C.

Note: Plasmids are not sterile. For experiments where strict sterility is required, filtration with

0.22um filter is required.

RefSeq: <u>NM 173195.3</u>

 RefSeq Size:
 2413 bp

 RefSeq ORF:
 663 bp

 Locus ID:
 30819

 UniProt ID:
 Q9NS61

Cytogenetics: 10q24.32

Protein Families: Druggable Genome, Ion Channels: Other

MW: 25.6 kDa

Gene Summary: This gene encodes a member of the family of voltage-gated potassium (Kv) channel-

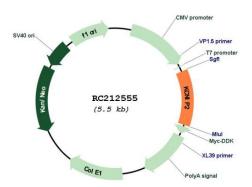
interacting proteins (KCNIPs), which belongs to the recoverin branch of the EF-hand

superfamily. Members of the KCNIP family are small calcium binding proteins. They all have EF-hand-like domains, and differ from each other in the N-terminus. They are integral subunit components of native Kv4 channel complexes. They may regulate A-type currents, and hence neuronal excitability, in response to changes in intracellular calcium. Multiple alternatively spliced transcript variants encoding distinct isoforms have been identified from this gene.

[provided by RefSeq, Jul 2008]



Product images:



Circular map for RC212555