

Product datasheet for RC212543L2

9620 Medical Center Drive, Ste 200 Rockville, MD 20850, US Phone: +1-888-267-4436 https://www.origene.com techsupport@origene.com EU: info-de@origene.com CN: techsupport@origene.cn

OriGene Technologies, Inc.

RBM5 (NM_005778) Human Tagged Lenti ORF Clone

Product data:

Product Type: Expression Plasmids

Product Name: RBM5 (NM_005778) Human Tagged Lenti ORF Clone

Tag: mGFP Symbol: RBM5

Synonyms: G15; H37; LUCA-15; LUCA15; RMB5

Mammalian Cell None

Selection:

Vector: pLenti-C-mGFP (PS100071)

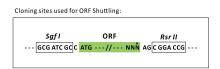
E. coli Selection: Chloramphenicol (34 ug/mL)


ORF Nucleotide The ORF insert of this clone is exactly the same as(RC212543).

Sequence:

Restriction Sites: Sgfl-Rsrll

Cloning Scheme:





 $[\]ensuremath{^*}$ The last codon before the Stop codon of the ORF.

ACCN: NM_005778

ORF Size: 2445 bp



RBM5 (NM_005778) Human Tagged Lenti ORF Clone - RC212543L2

OTI Disclaimer: The molecular sequence of this clone aligns with the gene accession number as a point of

reference only. However, individual transcript sequences of the same gene can differ through naturally occurring variations (e.g. polymorphisms), each with its own valid existence. This clone is substantially in agreement with the reference, but a complete review of all prevailing

variants is recommended prior to use. More info

OTI Annotation: This clone was engineered to express the complete ORF with an expression tag. Expression

varies depending on the nature of the gene.

Components: The ORF clone is ion-exchange column purified and shipped in a 2D barcoded Matrix tube

containing 10ug of transfection-ready, dried plasmid DNA (reconstitute with 100 ul of water).

Reconstitution Method: 1. Centrifuge at 5,000xg for 5min.

2. Carefully open the tube and add 100ul of sterile water to dissolve the DNA.

3. Close the tube and incubate for 10 minutes at room temperature.

4. Briefly vortex the tube and then do a quick spin (less than 5000xg) to concentrate the liquid

at the bottom.

5. Store the suspended plasmid at -20°C. The DNA is stable for at least one year from date of

shipping when stored at -20°C.

RefSeq: <u>NM 005778.1</u>, <u>NP 005769.1</u>

 RefSeq Size:
 3135 bp

 RefSeq ORF:
 2448 bp

 Locus ID:
 10181

 UniProt ID:
 P52756

 Cytogenetics:
 3p21.31

Domains: G-patch, RRM, zf-RanBP, zf-C2H2

Protein Families: Druggable Genome

MW: 92 kDa

Gene Summary: This gene is a candidate tumor suppressor gene which encodes a nuclear RNA binding

protein that is a component of the spliceosome A complex. The encoded protein plays a role in the induction of cell cycle arrest and apoptosis through pre-mRNA splicing of multiple target genes including the tumor suppressor protein p53. This gene is located within the

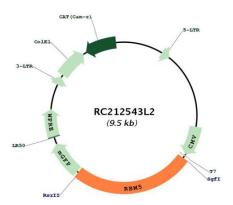
tumor suppressor region 3p21.3, and may play a role in the inhibition of tumor

transformation and progression of several malignancies including lung cancer. [provided by

RefSeq, Oct 2011]



Product images:



Circular map for RC212543L2