

#### Product datasheet for RC212436L2

#### OriGene Technologies, Inc.

9620 Medical Center Drive, Ste 200 Rockville, MD 20850, US Phone: +1-888-267-4436 https://www.origene.com techsupport@origene.com EU: info-de@origene.com CN: techsupport@origene.cn

# Muscarinic Acetylcholine Receptor M3 (CHRM3) (NM\_000740) Human Tagged Lenti ORF Clone

#### **Product data:**

**Product Type:** Expression Plasmids

Product Name: Muscarinic Acetylcholine Receptor M3 (CHRM3) (NM\_000740) Human Tagged Lenti ORF Clone

Tag: mGFP

Symbol: Muscarinic Acetylcholine Receptor M3

Synonyms: EGBRS; HM3; PBS

Mammalian Cell

Selection:

None

**Vector:** pLenti-C-mGFP (PS100071)

E. coli Selection: Chloramphenicol (34 ug/mL)

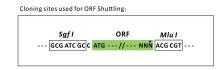
**ORF Nucleotide** 

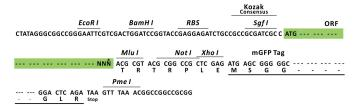
The ORF insert of this clone is exactly the same as(RC212436).

Sequence:

**Restriction Sites:** Sgfl-Mlul

**Cloning Scheme:** 





<sup>\*</sup> The last codon before the Stop codon of the ORF.

**ACCN:** NM\_000740

ORF Size: 1770 bp





## Muscarinic Acetylcholine Receptor M3 (CHRM3) (NM\_000740) Human Tagged Lenti ORF Clone – RC212436L2

**OTI Disclaimer:** The molecular sequence of this clone aligns with the gene accession number as a point of

reference only. However, individual transcript sequences of the same gene can differ through naturally occurring variations (e.g. polymorphisms), each with its own valid existence. This clone is substantially in agreement with the reference, but a complete review of all prevailing

variants is recommended prior to use. More info

**OTI Annotation:** This clone was engineered to express the complete ORF with an expression tag. Expression

varies depending on the nature of the gene.

**Components:** The ORF clone is ion-exchange column purified and shipped in a 2D barcoded Matrix tube

containing 10ug of transfection-ready, dried plasmid DNA (reconstitute with 100 ul of water).

**Reconstitution Method:** 1. Centrifuge at 5,000xg for 5min.

2. Carefully open the tube and add 100ul of sterile water to dissolve the DNA.

3. Close the tube and incubate for 10 minutes at room temperature.

4. Briefly vortex the tube and then do a quick spin (less than 5000xg) to concentrate the liquid

at the bottom.

5. Store the suspended plasmid at -20°C. The DNA is stable for at least one year from date of

shipping when stored at -20°C.

RefSeq: <u>NM 000740.2</u>

 RefSeq Size:
 2757 bp

 RefSeq ORF:
 1773 bp

 Locus ID:
 1131

 UniProt ID:
 P20309

 Cytogenetics:
 1q43

Domains: 7tm\_1

**Protein Families:** Druggable Genome, GPCR, Transmembrane

**Protein Pathways:** Calcium signaling pathway, Neuroactive ligand-receptor interaction, Regulation of actin

cytoskeleton

**MW:** 65.9 kDa

**Gene Summary:** The muscarinic cholinergic receptors belong to a larger family of G protein-coupled receptors.

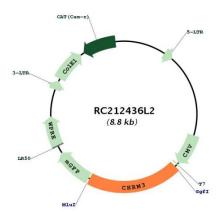
The functional diversity of these receptors is defined by the binding of acetylcholine and

includes cellular responses such as adenylate cyclase inhibition, phosphoinositide

degeneration, and potassium channel mediation. Muscarinic receptors influence many effects of acetylcholine in the central and peripheral nervous system. The muscarinic cholinergic receptor 3 controls smooth muscle contraction and its stimulation causes secretion of glandular tissue. Alternative promoter use and alternative splicing results in multiple transcript variants that have different tissue specificities. [provided by RefSeq, Dec 2016]



### **Product images:**



Circular map for RC212436L2