

Product datasheet for RC212379L4

OriGene Technologies, Inc.

9620 Medical Center Drive, Ste 200 Rockville, MD 20850, US Phone: +1-888-267-4436 https://www.origene.com techsupport@origene.com EU: info-de@origene.com CN: techsupport@origene.cn

RED1 (ADARB1) (NM_015834) Human Tagged Lenti ORF Clone

Product data:

Product Type: Expression Plasmids

Product Name: RED1 (ADARB1) (NM_015834) Human Tagged Lenti ORF Clone

Tag: mGFP Symbol: RED1

Synonyms: ADAR2; DRABA2; DRADA2; NEDHYMS; RED1

Mammalian Cell Puromycin

Selection:

Vector: pLenti-C-mGFP-P2A-Puro (PS100093)


E. coli Selection: Chloramphenicol (34 ug/mL)

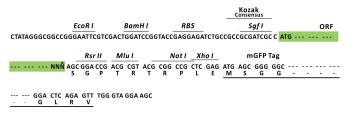
ORF Nucleotide The ORF insert of this clone is exactly the same as(RC212379).

Sequence:

Restriction Sites: Sgfl-Rsrll

Cloning Scheme:



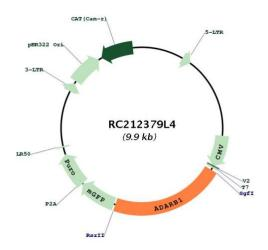


 $[\]ensuremath{^*}$ The last codon before the Stop codon of the ORF.





Plasmid Map:



ACCN: NM_015834 **ORF Size:** 2142 bp

OTI Disclaimer: The molecular sequence of this clone aligns with the gene accession number as a point of

reference only. However, individual transcript sequences of the same gene can differ through naturally occurring variations (e.g. polymorphisms), each with its own valid existence. This clone is substantially in agreement with the reference, but a complete review of all prevailing

variants is recommended prior to use. More info

OTI Annotation: This clone was engineered to express the complete ORF with an expression tag. Expression

varies depending on the nature of the gene.

Components: The ORF clone is ion-exchange column purified and shipped in a 2D barcoded Matrix tube

containing 10ug of transfection-ready, dried plasmid DNA (reconstitute with 100 ul of water).

Reconstitution Method: 1. Centrifuge at 5,000xg for 5min.

2. Carefully open the tube and add 100ul of sterile water to dissolve the DNA.

3. Close the tube and incubate for 10 minutes at room temperature.

4. Briefly vortex the tube and then do a quick spin (less than 5000xg) to concentrate the liquid

at the bottom.

5. Store the suspended plasmid at -20°C. The DNA is stable for at least one year from date of

shipping when stored at -20°C.

RefSeq: <u>NM 015834.3</u>

RefSeq Size: 3605 bp RefSeq ORF: 2145 bp



RED1 (ADARB1) (NM_015834) Human Tagged Lenti ORF Clone - RC212379L4

Locus ID: 104

 UniProt ID:
 P78563

 Cytogenetics:
 21q22.3

Protein Families: Druggable Genome

MW: 77.8 kDa

Gene Summary: This gene encodes the enzyme responsible for pre-mRNA editing of the glutamate receptor

subunit B by site-specific deamination of adenosines. Studies in rat found that this enzyme acted on its own pre-mRNA molecules to convert an AA dinucleotide to an AI dinucleotide which resulted in a new splice site. Alternative splicing of this gene results in several transcript variants, some of which have been characterized by the presence or absence of an

ALU cassette insert and a short or long C-terminal region. [provided by RefSeq, Jul 2008]