

Product datasheet for RC212185L1

OriGene Technologies, Inc.

9620 Medical Center Drive, Ste 200 Rockville, MD 20850, US Phone: +1-888-267-4436 https://www.origene.com techsupport@origene.com EU: info-de@origene.com CN: techsupport@origene.cn

Breast cancer suppressor candidate 1 (VWA5A) (NM_014622) Human Tagged Lenti ORF Clone

Product data:

Product Type: Expression Plasmids

Product Name: Breast cancer suppressor candidate 1 (VWA5A) (NM_014622) Human Tagged Lenti ORF Clone

Tag: Myc-DDK

Symbol: Breast cancer suppressor candidate 1

Synonyms: BCSC-1; BCSC1; LOH11CR2A

Mammalian Cell None

Selection:

Vector:pLenti-C-Myc-DDK (PS100064)E. coli Selection:Chloramphenicol (34 ug/mL)

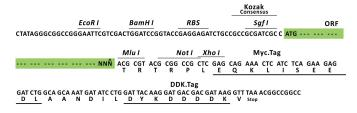
ORF Nucleotide The ORF insert of this clone is exactly the same as(RC212185).

Sequence:

Restriction Sites: Sgfl-Mlul

Cloning Scheme:





^{*} The last codon before the Stop codon of the ORF.

ACCN: NM_014622

ORF Size: 2358 bp





Breast cancer suppressor candidate 1 (VWA5A) (NM_014622) Human Tagged Lenti ORF Clone – RC212185L1

OTI Disclaimer: The molecular sequence of this clone aligns with the gene accession number as a point of

reference only. However, individual transcript sequences of the same gene can differ through naturally occurring variations (e.g. polymorphisms), each with its own valid existence. This clone is substantially in agreement with the reference, but a complete review of all prevailing

variants is recommended prior to use. More info

OTI Annotation: This clone was engineered to express the complete ORF with an expression tag. Expression

varies depending on the nature of the gene.

Components: The ORF clone is ion-exchange column purified and shipped in a 2D barcoded Matrix tube

containing 10ug of transfection-ready, dried plasmid DNA (reconstitute with 100 ul of water).

Reconstitution Method: 1. Centrifuge at 5,000xg for 5min.

2. Carefully open the tube and add 100ul of sterile water to dissolve the DNA.

3. Close the tube and incubate for 10 minutes at room temperature.

4. Briefly vortex the tube and then do a quick spin (less than 5000xg) to concentrate the liquid

at the bottom.

5. Store the suspended plasmid at -20°C. The DNA is stable for at least one year from date of

shipping when stored at -20°C.

RefSeq: <u>NM 014622.4</u>, <u>NP 055437.2</u>

RefSeq Size: 3438 bp
RefSeq ORF: 2361 bp
Locus ID: 4013
UniProt ID: 000534

Cytogenetics: 11q24.2

MW: 86.3 kDa

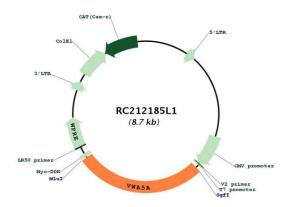
Gene Summary: May play a role in tumorigenesis as a tumor suppressor. Altered expression of this protein

and disruption of the molecular pathway it is involved in, may contribute directly to or modify

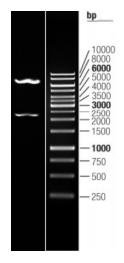
tumorigenesis.[UniProtKB/Swiss-Prot Function]



Product images:



Circular map for RC212185L1



Double digestion of RC212185L1 using Sgfl and Mlul $\,$