

## **Product datasheet for RC211200L1**

#### 9620 Medical Center Drive, Ste 200 Rockville, MD 20850, US Phone: +1-888-267-4436 https://www.origene.com techsupport@origene.com EU: info-de@origene.com CN: techsupport@origene.cn

OriGene Technologies, Inc.

### CYP2R1 (NM\_024514) Human Tagged Lenti ORF Clone

**Product data:** 

**Product Type:** Expression Plasmids

**Product Name:** CYP2R1 (NM\_024514) Human Tagged Lenti ORF Clone

Tag:Myc-DDKSymbol:CYP2R1

Mammalian Cell None

Selection:

**Vector:** pLenti-C-Myc-DDK (PS100064)

E. coli Selection: Chloramphenicol (34 ug/mL)

**ORF Nucleotide** 

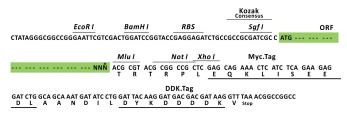
The ORF insert of this clone is exactly the same as(RC211200).

Sequence:

Restriction Sites: Sgfl-Mlul

**Cloning Scheme:** 





<sup>\*</sup> The last codon before the Stop codon of the ORF.

**ACCN:** NM\_024514

ORF Size: 1503 bp



### CYP2R1 (NM\_024514) Human Tagged Lenti ORF Clone - RC211200L1

**OTI Disclaimer:** The molecular sequence of this clone aligns with the gene accession number as a point of

> reference only. However, individual transcript sequences of the same gene can differ through naturally occurring variations (e.g. polymorphisms), each with its own valid existence. This clone is substantially in agreement with the reference, but a complete review of all prevailing

variants is recommended prior to use. More info

**OTI Annotation:** This clone was engineered to express the complete ORF with an expression tag. Expression

varies depending on the nature of the gene.

Components: The ORF clone is ion-exchange column purified and shipped in a 2D barcoded Matrix tube

containing 10ug of transfection-ready, dried plasmid DNA (reconstitute with 100 ul of water).

**Reconstitution Method:** 1. Centrifuge at 5,000xg for 5min.

2. Carefully open the tube and add 100ul of sterile water to dissolve the DNA.

3. Close the tube and incubate for 10 minutes at room temperature.

4. Briefly vortex the tube and then do a quick spin (less than 5000xg) to concentrate the liquid

at the bottom.

5. Store the suspended plasmid at -20°C. The DNA is stable for at least one year from date of

shipping when stored at -20°C.

NM 024514.4 RefSeq:

RefSeq Size: 1633 bp RefSeq ORF: 1506 bp Locus ID: 120227 UniProt ID: Q6VVX0

11p15.2 **Protein Families:** Druggable Genome, P450, Transmembrane

MW: 57.4 kDa

Cytogenetics:

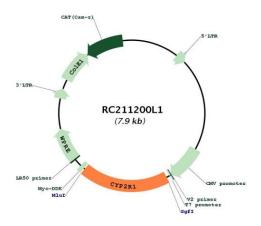
**Gene Summary:** This gene encodes a member of the cytochrome P450 superfamily of enzymes. The

> cytochrome P450 proteins are monooxygenases which catalyze many reactions involved in drug metabolism and synthesis of cholesterol, steroids and other lipids. This enzyme is a microsomal vitamin D hydroxylase that converts vitamin D into the active ligand for the vitamin D receptor. A mutation in this gene has been associated with selective 25-

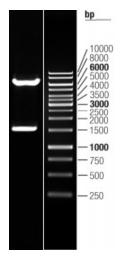
hydroxyvitamin D deficiency. [provided by RefSeq, Jul 2008]



# **Product images:**



Circular map for RC211200L1



Double digestion of RC211200L1 using Sgfl-Mlul