

Product datasheet for RC210920L3

OriGene Technologies, Inc.

9620 Medical Center Drive, Ste 200 Rockville, MD 20850, US Phone: +1-888-267-4436 https://www.origene.com techsupport@origene.com EU: info-de@origene.com CN: techsupport@origene.cn

Claudin 17 (CLDN17) (NM_012131) Human Tagged Lenti ORF Clone

Product data:

Product Type: Expression Plasmids

Product Name: Claudin 17 (CLDN17) (NM_012131) Human Tagged Lenti ORF Clone

Tag: Myc-DDK Symbol: Claudin 17 **Mammalian Cell**

Selection:

Puromycin

Vector: pLenti-C-Myc-DDK-P2A-Puro (PS100092)

E. coli Selection: Chloramphenicol (34 ug/mL)

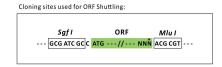
ORF Nucleotide

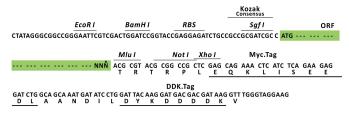
The ORF insert of this clone is exactly the same as(RC210920).

Sequence:

Restriction Sites: Sgfl-Mlul

Cloning Scheme:





^{*} The last codon before the Stop codon of the ORF.

ACCN: NM_012131

ORF Size: 672 bp



Claudin 17 (CLDN17) (NM_012131) Human Tagged Lenti ORF Clone - RC210920L3

OTI Disclaimer: The molecular sequence of this clone aligns with the gene accession number as a point of

reference only. However, individual transcript sequences of the same gene can differ through naturally occurring variations (e.g. polymorphisms), each with its own valid existence. This clone is substantially in agreement with the reference, but a complete review of all prevailing

variants is recommended prior to use. More info

OTI Annotation: This clone was engineered to express the complete ORF with an expression tag. Expression

varies depending on the nature of the gene.

Components: The ORF clone is ion-exchange column purified and shipped in a 2D barcoded Matrix tube

containing 10ug of transfection-ready, dried plasmid DNA (reconstitute with 100 ul of water).

Reconstitution Method: 1. Centrifuge at 5,000xg for 5min.

2. Carefully open the tube and add 100ul of sterile water to dissolve the DNA.

3. Close the tube and incubate for 10 minutes at room temperature.

4. Briefly vortex the tube and then do a quick spin (less than 5000xg) to concentrate the liquid

at the bottom.

21q21.3

5. Store the suspended plasmid at -20°C. The DNA is stable for at least one year from date of

shipping when stored at -20°C.

RefSeq: <u>NM 012131.1</u>

 RefSeq Size:
 731 bp

 RefSeq ORF:
 675 bp

 Locus ID:
 26285

 UniProt ID:
 P56750

Protein Families: Transmembrane

Protein Pathways: Cell adhesion molecules (CAMs), Leukocyte transendothelial migration, Tight junction

MW: 24.6 kDa

Cytogenetics:

Gene Summary: This gene encodes a member of the claudin family. Claudins are integral membrane proteins

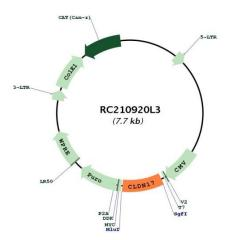
and components of tight junction strands. Tight junction strands serve as a physical barrier to prevent solutes and water from passing freely through the paracellular space between epithelial or endothelial cell sheets, and also play critical roles in maintaining cell polarity and

signal transductions. This gene is intronless and is clustered with CLDN8 on chromosome

21g22.11. [provided by RefSeg, Jun 2010]



Product images:



Circular map for RC210920L3