

Product datasheet for RC210815L1

OriGene Technologies, Inc.

9620 Medical Center Drive, Ste 200 Rockville, MD 20850, US Phone: +1-888-267-4436 https://www.origene.com techsupport@origene.com EU: info-de@origene.com CN: techsupport@origene.cn

Retinoic Acid Receptor gamma (RARG) (NM_000966) Human Tagged Lenti ORF Clone

Product data:

Product Type: Expression Plasmids

Product Name: Retinoic Acid Receptor gamma (RARG) (NM 000966) Human Tagged Lenti ORF Clone

Tag: Myc-DDK

Symbol: Retinoic Acid Receptor gamma

Synonyms: NR1B3; RARC

Mammalian Cell None

Selection:

Vector:pLenti-C-Myc-DDK (PS100064)E. coli Selection:Chloramphenicol (34 ug/mL)

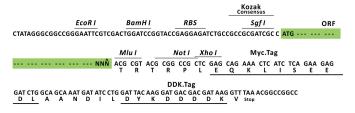
ORF Nucleotide The ORF insert of this clone is exactly the same as(RC210815).

Sequence:

Restriction Sites: Sgfl-Mlul

Cloning Scheme:





^{*} The last codon before the Stop codon of the ORF.

ACCN: NM_000966

ORF Size: 1362 bp



Retinoic Acid Receptor gamma (RARG) (NM_000966) Human Tagged Lenti ORF Clone – RC210815L1

OTI Disclaimer:

Due to the inherent nature of this plasmid, standard methods to replicate additional amounts of DNA in E. coli are highly likely to result in mutations and/or rearrangements. Therefore, OriGene does not guarantee the capability to replicate this plasmid DNA. Additional amounts of DNA can be purchased from OriGene with batch-specific, full-sequence verification at a reduced cost. Please contact our customer care team at customercom or by calling 301.340.3188 option 3 for pricing and delivery.

The molecular sequence of this clone aligns with the gene accession number as a point of reference only. However, individual transcript sequences of the same gene can differ through naturally occurring variations (e.g. polymorphisms), each with its own valid existence. This clone is substantially in agreement with the reference, but a complete review of all prevailing variants is recommended prior to use. <u>More info</u>

OTI Annotation:

This clone was engineered to express the complete ORF with an expression tag. Expression varies depending on the nature of the gene.

Components:

Cytogenetics:

The ORF clone is ion-exchange column purified and shipped in a 2D barcoded Matrix tube containing 10ug of transfection-ready, dried plasmid DNA (reconstitute with 100 ul of water).

Reconstitution Method:

- 1. Centrifuge at 5,000xg for 5min.
- 2. Carefully open the tube and add 100ul of sterile water to dissolve the DNA.
- 3. Close the tube and incubate for 10 minutes at room temperature.
- 4. Briefly vortex the tube and then do a quick spin (less than 5000xg) to concentrate the liquid at the bottom.
- 5. Store the suspended plasmid at -20°C. The DNA is stable for at least one year from date of shipping when stored at -20°C.

RefSeq: <u>NM 000966.3</u>

 RefSeq Size:
 2992 bp

 RefSeq ORF:
 1365 bp

 Locus ID:
 5916

 UniProt ID:
 P13631

12q13.13

Protein Families: Druggable Genome, Nuclear Hormone Receptor, Transcription Factors

MW: 50.3 kDa

Gene Summary: This gene encodes a retinoic acid receptor that belongs to the nuclear hormone receptor

family. Retinoic acid receptors (RARs) act as ligand-dependent transcriptional regulators. When bound to ligands, RARs activate transcription by binding as heterodimers to the retinoic acid response elements (RARE) found in the promoter regions of the target genes. In their unbound form, RARs repress transcription of their target genes. RARs are involved in various

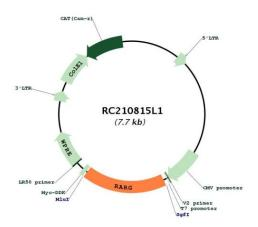
biological processes, including limb bud development, skeletal growth, and matrix

homeostasis. Alternatively spliced transcript variants encoding different isoforms have been

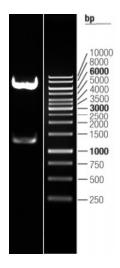
found for this gene. [provided by RefSeq, Aug 2011]



Product images:



Circular map for RC210815L1



Double digestion of RC210815L1 using Sgfl and Mlul