

## **Product datasheet for RC210768**

## CD37 (NM\_001774) Human Tagged ORF Clone

## **Product data:**

**Product Type:** Expression Plasmids

**Product Name:** CD37 (NM\_001774) Human Tagged ORF Clone

Tag: Myc-DDK

Symbol: CD37

**Synonyms:** GP52-40; TSPAN26

Mammalian Cell

Selection:

Neomycin

Vector:pCMV6-Entry (PS100001)E. coli Selection:Kanamycin (25 ug/mL)ORF Nucleotide>RC210768 ORF sequence

Sequence: Red=Cloning site Blue=ORF Green=Tags(s)

 ${\tt TTTTGTAATACGACTCACTATAGGGCGGCCGGGAATTCGTCGACTGGATCCGGTACCGAGGAGATCTGCC}$ 

GCCGCGATCGCC

ACGCGTACGCGGCCGCTCGAGCAGAAACTCATCTCAGAAGAGGATCTGGCAGCAAATGATATCCTGGATTACAAGGATGACGACGATAAGGTTTAA



**OriGene Technologies, Inc.** 9620 Medical Center Drive, Ste 200

CN: techsupport@origene.cn

Rockville, MD 20850, US Phone: +1-888-267-4436 https://www.origene.com techsupport@origene.com EU: info-de@origene.com



**Protein Sequence:** >RC210768 protein sequence

Red=Cloning site Green=Tags(s)

MSAQESCLSLIKYFLFVFNLFFFVLGSLIFCFGIWILIDKTSFVSFVGLAFVPLQIWSKVLAISGIFTMG IALLGCVGALKELRCLLGLYFGMLLLLFATQITLGILISTQRAQLERSLRDVVEKTIQKYGTNPEETAAE ESWDYVQFQLRCCGWHYPQDWFQVLILRGNGSEAHRVPCSCYNLSATNDSTILDKVILPQLSRLGHLARS RHSADICAVPAESHIYREGCAQGLQKWLHNNLISIVGICLGVGLLELGFMTLSIFLCRNLDHVYNRLARY

R

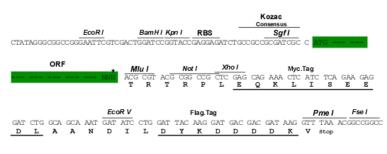
TRTRPLEQKLISEEDLAANDILDYKDDDDKV

Chromatograms: <a href="https://cdn.origene.com/chromatograms/mk6266">https://cdn.origene.com/chromatograms/mk6266</a> d06.zip

**Restriction Sites:** Sgfl-Mlul

**Cloning Scheme:** 





<sup>\*</sup> The last codon before the Stop codon of the ORF

**ACCN:** NM\_001774

ORF Size: 843 bp

OTI Disclaimer: The molecular sequence of this clone aligns with the gene accession number as a point of

reference only. However, individual transcript sequences of the same gene can differ through naturally occurring variations (e.g. polymorphisms), each with its own valid existence. This clone is substantially in agreement with the reference, but a complete review of all prevailing

variants is recommended prior to use. More info

OTI Annotation: This clone was engineered to express the complete ORF with an expression tag. Expression

varies depending on the nature of the gene.

**Components:** The ORF clone is ion-exchange column purified and shipped in a 2D barcoded Matrix tube

containing 10ug of transfection-ready, dried plasmid DNA (reconstitute with 100 ul of water).



**Reconstitution Method:** 

- 1. Centrifuge at 5,000xg for 5min.
- 2. Carefully open the tube and add 100ul of sterile water to dissolve the DNA.
- 3. Close the tube and incubate for 10 minutes at room temperature.
- 4. Briefly vortex the tube and then do a quick spin (less than 5000xg) to concentrate the liquid at the bottom.
- 5. Store the suspended plasmid at -20°C. The DNA is stable for at least one year from date of shipping when stored at -20°C.

RefSeq: <u>NM 001774.1</u>, <u>NP 001765.1</u>

RefSeq Size:1263 bpRefSeq ORF:846 bpLocus ID:951

 UniProt ID:
 P11049

 Cytogenetics:
 19q13.33

Domains:transmembrane4Protein Families:Transmembrane

Protein Pathways: Hematopoietic cell lineage

MW: 31.7 kDa

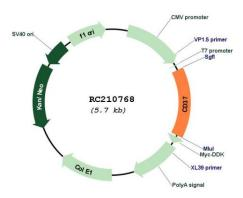
**Gene Summary:** The protein encoded by this gene is a member of the transmembrane 4 superfamily, also

known as the tetraspanin family. Most of these members are cell-surface proteins that are characterized by the presence of four hydrophobic domains. The proteins mediate signal transduction events that play a role in the regulation of cell development, activation, growth and motility. This encoded protein is a cell surface glycoprotein that is known to complex with integrins and other transmembrane 4 superfamily proteins. It may play a role in T-cell-B-cell interactions. Alternate splicing results in multiple transcript variants encoding different

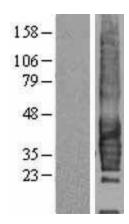
isoforms. [provided by RefSeq, Jul 2008]



## **Product images:**



Circular map for RC210768



Western blot validation of overexpression lysate (Cat# [LY419751]) using anti-DDK antibody (Cat# [TA50011-100]). Left: Cell lysates from untransfected HEK293T cells; Right: Cell lysates from HEK293T cells transfected with RC210768 using transfection reagent MegaTran 2.0 (Cat# [TT210002]).