

## Product datasheet for RC210515L1

#### OriGene Technologies, Inc.

9620 Medical Center Drive, Ste 200 Rockville, MD 20850, US Phone: +1-888-267-4436 https://www.origene.com techsupport@origene.com EU: info-de@origene.com CN: techsupport@origene.cn

### DFNA5 (GSDME) (NM 004403) Human Tagged Lenti ORF Clone

#### **Product data:**

**Product Type:** Expression Plasmids

**Product Name:** DFNA5 (GSDME) (NM\_004403) Human Tagged Lenti ORF Clone

Tag: Myc-DDK
Symbol: GSDME

Synonyms: DFNA5; ICERE-1

Mammalian Cell None

Selection:

Vector:pLenti-C-Myc-DDK (PS100064)E. coli Selection:Chloramphenicol (34 ug/mL)

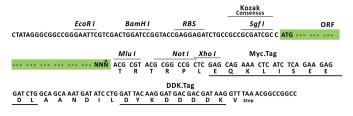
ORF Nucleotide The ORF insert of this clone is exactly the same as(RC210515).

Sequence:

**Restriction Sites:** Sgfl-Mlul

**Cloning Scheme:** 





<sup>\*</sup> The last codon before the Stop codon of the ORF.

**ACCN:** NM\_004403

ORF Size: 1488 bp





#### DFNA5 (GSDME) (NM\_004403) Human Tagged Lenti ORF Clone - RC210515L1

**OTI Disclaimer:** The molecular sequence of this clone aligns with the gene accession number as a point of

reference only. However, individual transcript sequences of the same gene can differ through naturally occurring variations (e.g. polymorphisms), each with its own valid existence. This clone is substantially in agreement with the reference, but a complete review of all prevailing

variants is recommended prior to use. More info

**OTI Annotation:** This clone was engineered to express the complete ORF with an expression tag. Expression

varies depending on the nature of the gene.

**Components:** The ORF clone is ion-exchange column purified and shipped in a 2D barcoded Matrix tube

containing 10ug of transfection-ready, dried plasmid DNA (reconstitute with 100 ul of water).

**Reconstitution Method:** 1. Centrifuge at 5,000xg for 5min.

2. Carefully open the tube and add 100ul of sterile water to dissolve the DNA.

3. Close the tube and incubate for 10 minutes at room temperature.

4. Briefly vortex the tube and then do a quick spin (less than 5000xg) to concentrate the liquid

at the bottom.

5. Store the suspended plasmid at -20°C. The DNA is stable for at least one year from date of

shipping when stored at -20°C.

**RefSeq:** <u>NM 004403.2</u>

RefSeq Size:2521 bpRefSeq ORF:1491 bpLocus ID:1687

UniProt ID: O60443

Cytogenetics: 7p15.3

Domains: DFNA5

**Protein Families:** Druggable Genome

**MW:** 54.6 kDa

**Gene Summary:** Hearing impairment is a heterogeneous condition with over 40 loci described. The protein

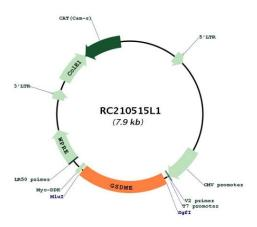
encoded by this gene is expressed in fetal cochlea, however, its function is not known. Nonsyndromic hearing impairment is associated with a mutation in this gene. Three

transcript variants encoding two different isoforms have been found for this gene. [provided

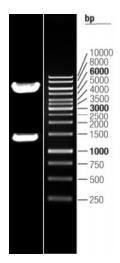
by RefSeq, Jul 2008]



# **Product images:**



Circular map for RC210515L1



Double digestion of RC210515L1 using Sgfl-Mlul