

Product datasheet for RC210510L1

9620 Medical Center Drive, Ste 200 Rockville, MD 20850, US Phone: +1-888-267-4436 https://www.origene.com techsupport@origene.com EU: info-de@origene.com CN: techsupport@origene.cn

OriGene Technologies, Inc.

RAB21 (NM_014999) Human Tagged Lenti ORF Clone

Product data:

Product Type: Expression Plasmids

Product Name: RAB21 (NM_014999) Human Tagged Lenti ORF Clone

Tag: Myc-DDK

Symbol: RAB21

Mammalian Cell None

Selection:

Vector: pLenti-C-Myc-DDK (PS100064)

E. coli Selection: Chloramphenicol (34 ug/mL)

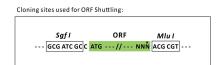
ORF Nucleotide

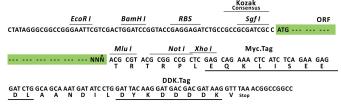
The ORF insert of this clone is exactly the same as(RC210510).

Sequence:

Restriction Sites: Sgfl-Mlul

Cloning Scheme:





^{*} The last codon before the Stop codon of the ORF.

ACCN: NM_014999

ORF Size: 675 bp



RAB21 (NM_014999) Human Tagged Lenti ORF Clone - RC210510L1

OTI Disclaimer: The molecular sequence of this clone aligns with the gene accession number as a point of

reference only. However, individual transcript sequences of the same gene can differ through naturally occurring variations (e.g. polymorphisms), each with its own valid existence. This clone is substantially in agreement with the reference, but a complete review of all prevailing

variants is recommended prior to use. More info

OTI Annotation: This clone was engineered to express the complete ORF with an expression tag. Expression

varies depending on the nature of the gene.

Components: The ORF clone is ion-exchange column purified and shipped in a 2D barcoded Matrix tube

containing 10ug of transfection-ready, dried plasmid DNA (reconstitute with 100 ul of water).

Reconstitution Method: 1. Centrifuge at 5,000xg for 5min.

2. Carefully open the tube and add 100ul of sterile water to dissolve the DNA.

3. Close the tube and incubate for 10 minutes at room temperature.

4. Briefly vortex the tube and then do a quick spin (less than 5000xg) to concentrate the liquid

at the bottom.

5. Store the suspended plasmid at -20°C. The DNA is stable for at least one year from date of

shipping when stored at -20°C.

RefSeq: <u>NM 014999.1</u>

 RefSeq Size:
 2627 bp

 RefSeq ORF:
 678 bp

 Locus ID:
 23011

 UniProt ID:
 Q9UL25

Domains: ras, RAN, RAS, RHO, RAB

12q21.1

Protein Families: Druggable Genome

MW: 24.3 kDa

Cytogenetics:

Gene Summary: This gene belongs to the Rab family of monomeric GTPases, which are involved in the control

of cellular membrane traffic. The encoded protein plays a role in the targeted trafficking of integrins via its association with integrin alpha tails. As a consequence, the encoded protein is involved in the regulation of cell adhesion and migration. Expression of this gene is associated

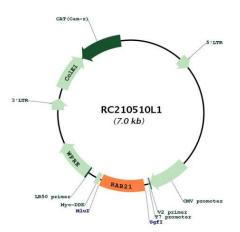
with a poor prognosis for glioma patients. This gene is downregulated by the tumor

suppressor miR-200b, and miRNA-200b is itself downregulated in glioma tissues. [provided by

RefSeq, Nov 2015]



Product images:



Circular map for RC210510L1