

Product datasheet for RC210480L4

9620 Medical Center Drive, Ste 200 Rockville, MD 20850, US Phone: +1-888-267-4436 https://www.origene.com techsupport@origene.com EU: info-de@origene.com CN: techsupport@origene.cn

OriGene Technologies, Inc.

CAPZB (NM_004930) Human Tagged Lenti ORF Clone

Product data:

Product Type: Expression Plasmids

Product Name: CAPZB (NM_004930) Human Tagged Lenti ORF Clone

Tag: mGFP Symbol: CAPZB

Synonyms: CAPB; CAPPB; CAPZ

Mammalian Cell Puromycin

Selection:

Vector: pLenti-C-mGFP-P2A-Puro (PS100093)

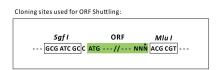
Sgfl-Mlul

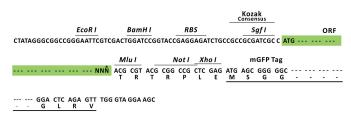
E. coli Selection: Chloramphenicol (34 ug/mL)

ORF Nucleotide The ORF insert of this clone is exactly the same as(RC210480).

Sequence:

Restriction Sites: Cloning Scheme:





^{*} The last codon before the Stop codon of the ORF

ACCN: NM_004930

ORF Size: 816 bp





CAPZB (NM_004930) Human Tagged Lenti ORF Clone - RC210480L4

OTI Disclaimer: The molecular sequence of this clone aligns with the gene accession number as a point of

reference only. However, individual transcript sequences of the same gene can differ through naturally occurring variations (e.g. polymorphisms), each with its own valid existence. This clone is substantially in agreement with the reference, but a complete review of all prevailing

variants is recommended prior to use. More info

OTI Annotation: This clone was engineered to express the complete ORF with an expression tag. Expression

varies depending on the nature of the gene.

Components: The ORF clone is ion-exchange column purified and shipped in a 2D barcoded Matrix tube

containing 10ug of transfection-ready, dried plasmid DNA (reconstitute with 100 ul of water).

Reconstitution Method: 1. Centrifuge at 5,000xg for 5min.

2. Carefully open the tube and add 100ul of sterile water to dissolve the DNA.

3. Close the tube and incubate for 10 minutes at room temperature.

4. Briefly vortex the tube and then do a quick spin (less than 5000xg) to concentrate the liquid

at the bottom.

5. Store the suspended plasmid at -20°C. The DNA is stable for at least one year from date of

shipping when stored at -20°C.

RefSeq: <u>NM 004930.2</u>

RefSeq Size: 1647 bp

RefSeq ORF: 819 bp

Locus ID: 832

 UniProt ID:
 P47756

 Cytogenetics:
 1p36.13

Domains: F_actin_cap_B

MW: 30.4 kDa

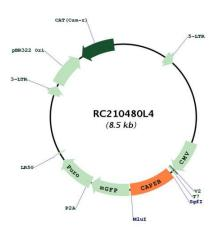
Gene Summary: This gene encodes the beta subunit of the barbed-end actin binding protein, which belongs to

the F-actin capping protein family. The capping protein is a heterodimeric actin capping protein that blocks actin filament assembly and disassembly at the fast growing (barbed) filament ends and functions in regulating actin filament dynamics as well as in stabilizing actin filament lengths in muscle and nonmuscle cells. A pseudogene of this gene is located on the long arm of chromosome 2. Multiple alternatively spliced transcript variants encoding

different isoforms have been found.[provided by RefSeq, Aug 2013]



Product images:



Circular map for RC210480L4