

Product datasheet for RC210386L4

OriGene Technologies, Inc.

9620 Medical Center Drive, Ste 200 Rockville, MD 20850, US Phone: +1-888-267-4436 https://www.origene.com techsupport@origene.com EU: info-de@origene.com CN: techsupport@origene.cn

gamma C Crystallin (CRYGC) (NM_020989) Human Tagged Lenti ORF Clone

Product data:

Product Type: Expression Plasmids

Product Name: gamma C Crystallin (CRYGC) (NM_020989) Human Tagged Lenti ORF Clone

Tag: mGFP

Symbol: gamma C Crystallin

Synonyms: CCL; CRYG3; CTRCT2

Mammalian Cell

Selection:

Puromycin

Vector: pLenti-C-mGFP-P2A-Puro (PS100093)

E. coli Selection: Chloramphenicol (34 ug/mL)

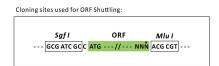
ORF Nucleotide

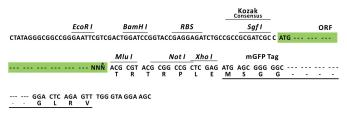
The ORF insert of this clone is exactly the same as(RC210386).

Sequence:

Restriction Sites: Sgfl-Mlul

Cloning Scheme:





^{*} The last codon before the Stop codon of the ORF

ACCN: NM_020989

ORF Size: 522 bp





gamma C Crystallin (CRYGC) (NM_020989) Human Tagged Lenti ORF Clone - RC210386L4

OTI Disclaimer: The molecular sequence of this clone aligns with the gene accession number as a point of

reference only. However, individual transcript sequences of the same gene can differ through naturally occurring variations (e.g. polymorphisms), each with its own valid existence. This clone is substantially in agreement with the reference, but a complete review of all prevailing

variants is recommended prior to use. More info

OTI Annotation: This clone was engineered to express the complete ORF with an expression tag. Expression

varies depending on the nature of the gene.

Components: The ORF clone is ion-exchange column purified and shipped in a 2D barcoded Matrix tube

containing 10ug of transfection-ready, dried plasmid DNA (reconstitute with 100 ul of water).

Reconstitution Method: 1. Centrifuge at 5,000xg for 5min.

2. Carefully open the tube and add 100ul of sterile water to dissolve the DNA.

3. Close the tube and incubate for 10 minutes at room temperature.

4. Briefly vortex the tube and then do a quick spin (less than 5000xg) to concentrate the liquid

at the bottom.

5. Store the suspended plasmid at -20°C. The DNA is stable for at least one year from date of

shipping when stored at -20°C.

RefSeq: <u>NM 020989.2</u>

 RefSeq Size:
 645 bp

 RefSeq ORF:
 525 bp

 Locus ID:
 1420

 UniProt ID:
 P07315

 Cytogenetics:
 2q33.3

Protein Families: Druggable Genome

MW: 20.9 kDa

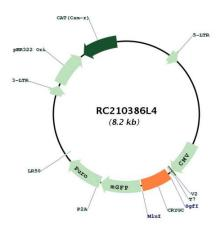
Gene Summary: This gene encodes a member of the beta/gamma-crystallin family of proteins. Crystallins

constitute the major proteins of vertebrate eye lens and maintain the transparency and refractive index of the lens. This gene and several family members are present in a gene cluster on chromosome 2. Mutations in this gene have been shown to cause multiple types of cataract, including Coppock-like cataract and zonular pulverulent cataract, among others.

[provided by RefSeq, Jan 2015]



Product images:



Circular map for RC210386L4