

Product datasheet for RC209958L4

OriGene Technologies, Inc.

9620 Medical Center Drive, Ste 200 Rockville, MD 20850, US Phone: +1-888-267-4436 https://www.origene.com techsupport@origene.com EU: info-de@origene.com CN: techsupport@origene.cn

CHAD (NM_001267) Human Tagged Lenti ORF Clone

Product data:

Product Type: Expression Plasmids

Product Name: CHAD (NM_001267) Human Tagged Lenti ORF Clone

Tag:mGFPSymbol:CHAD

Synonyms: SLRR4A

Mammalian Cell Puromycin

Selection: Vector:

pLenti-C-mGFP-P2A-Puro (PS100093)

E. coli Selection: Chloramphenicol (34 ug/mL)

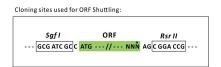
ORF Nucleotide The ORF :

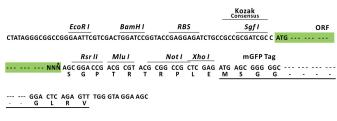
Sequence:

The ORF insert of this clone is exactly the same as(RC209958).

Restriction Sites: Sgfl-Rsrll

Cloning Scheme:





^{*} The last codon before the Stop codon of the ORF

ACCN: NM_001267

ORF Size: 1077 bp





CHAD (NM_001267) Human Tagged Lenti ORF Clone - RC209958L4

OTI Disclaimer: The molecular sequence of this clone aligns with the gene accession number as a point of

reference only. However, individual transcript sequences of the same gene can differ through naturally occurring variations (e.g. polymorphisms), each with its own valid existence. This clone is substantially in agreement with the reference, but a complete review of all prevailing

variants is recommended prior to use. More info

OTI Annotation: This clone was engineered to express the complete ORF with an expression tag. Expression

varies depending on the nature of the gene.

Components: The ORF clone is ion-exchange column purified and shipped in a 2D barcoded Matrix tube

containing 10ug of transfection-ready, dried plasmid DNA (reconstitute with 100 ul of water).

Reconstitution Method: 1. Centrifuge at 5,000xg for 5min.

2. Carefully open the tube and add 100ul of sterile water to dissolve the DNA.

3. Close the tube and incubate for 10 minutes at room temperature.

4. Briefly vortex the tube and then do a quick spin (less than 5000xg) to concentrate the liquid

at the bottom.

5. Store the suspended plasmid at -20°C. The DNA is stable for at least one year from date of

shipping when stored at -20°C.

RefSeq: <u>NM 001267.1</u>

RefSeq Size: 1712 bp RefSeq ORF: 1080 bp

Locus ID: 1101

 UniProt ID:
 O15335

 Cytogenetics:
 17q21.33

Domains: LRRNT, LRRCT, LRR, LRR TYP, LRR PS

Protein Families: Secreted Protein

Protein Pathways: ECM-receptor interaction, Focal adhesion

MW: 40.5 kDa

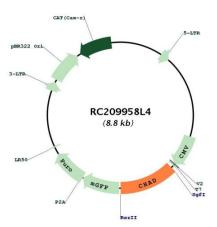
Gene Summary: Chondroadherin is a cartilage matrix protein thought to mediate adhesion of isolated

chondrocytes. The protein contains 11 leucine-rich repeats flanked by cysteine-rich regions. The chondroadherin messenger RNA is present in chondrocytes at all ages. [provided by

RefSeq, Jul 2008]



Product images:



Circular map for RC209958L4