

### **Product datasheet for RC209818L1**

# MSC (NM\_005098) Human Tagged Lenti ORF Clone

#### **Product data:**

**Product Type:** Expression Plasmids

**Product Name:** MSC (NM 005098) Human Tagged Lenti ORF Clone

Tag: Myc-DDK

Symbol: MSC

Synonyms: ABF-1; ABF1; bHLHa22; MYOR

Mammalian Cell None

Selection:

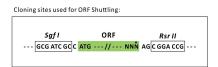
Vector:pLenti-C-Myc-DDK (PS100064)E. coli Selection:Chloramphenicol (34 ug/mL)

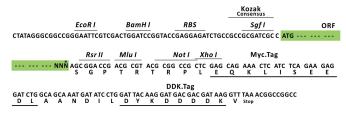
ORF Nucleotide The ORF insert of this clone is exactly the same as(RC209818).

Sequence:

**Restriction Sites:** Sgfl-Rsrll

**Cloning Scheme:** 





<sup>\*</sup> The last codon before the Stop codon of the ORF.

**ACCN:** NM\_005098

ORF Size: 618 bp



**OriGene Technologies, Inc.** 9620 Medical Center Drive, Ste 200

CN: techsupport@origene.cn

Rockville, MD 20850, US Phone: +1-888-267-4436 https://www.origene.com techsupport@origene.com EU: info-de@origene.com

#### MSC (NM\_005098) Human Tagged Lenti ORF Clone - RC209818L1

**OTI Disclaimer:** The molecular sequence of this clone aligns with the gene accession number as a point of

reference only. However, individual transcript sequences of the same gene can differ through naturally occurring variations (e.g. polymorphisms), each with its own valid existence. This clone is substantially in agreement with the reference, but a complete review of all prevailing

variants is recommended prior to use. More info

**OTI Annotation:** This clone was engineered to express the complete ORF with an expression tag. Expression

varies depending on the nature of the gene.

**Components:** The ORF clone is ion-exchange column purified and shipped in a 2D barcoded Matrix tube

containing 10ug of transfection-ready, dried plasmid DNA (reconstitute with 100 ul of water).

**Reconstitution Method:** 1. Centrifuge at 5,000xg for 5min.

2. Carefully open the tube and add 100ul of sterile water to dissolve the DNA.

3. Close the tube and incubate for 10 minutes at room temperature.

4. Briefly vortex the tube and then do a quick spin (less than 5000xg) to concentrate the liquid

at the bottom.

5. Store the suspended plasmid at -20°C. The DNA is stable for at least one year from date of

shipping when stored at -20°C.

**RefSeq:** <u>NM 005098.3</u>, <u>NP 005089.2</u>

 RefSeq Size:
 2075 bp

 RefSeq ORF:
 621 bp

 Locus ID:
 9242

 UniProt ID:
 060682

Cytogenetics: 8q13.3

**Protein Families:** Druggable Genome, Transcription Factors

MW: 22.1 kDa

**Gene Summary:** The protein encoded by this gene is a transcriptional repressor capable of binding an E-box

element either as a homodimer or as a heterodimer with E2A in vitro. The encoded protein also forms heterodimers with E2A proteins in vivo. This protein is capable of inhibiting the

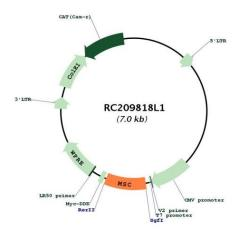
transactivation capability of E47, an E2A protein, in mammalian cells. This gene is a

downstream target of the B-cell receptor signal transduction pathway. [provided by RefSeq,


Jul 2008]



## **Product images:**



Circular map for RC209818L1



Double digestion of RC209818L1 using Sgfl and Rsrll