

Product datasheet for RC209651L1

OriGene Technologies, Inc.

9620 Medical Center Drive, Ste 200 Rockville, MD 20850, US Phone: +1-888-267-4436 https://www.origene.com techsupport@origene.com EU: info-de@origene.com CN: techsupport@origene.cn

MAD4 (MXD4) (NM_006454) Human Tagged Lenti ORF Clone

Product data:

Product Type: Expression Plasmids

Product Name: MAD4 (MXD4) (NM_006454) Human Tagged Lenti ORF Clone

Tag: Myc-DDK
Symbol: MAD4

Synonyms: bHLHc12; MAD4; MST149; MSTP149

Mammalian Cell None

Selection:

Vector:pLenti-C-Myc-DDK (PS100064)E. coli Selection:Chloramphenicol (34 ug/mL)

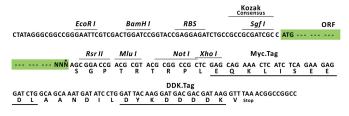
ORF Nucleotide The ORF insert of this clone is exactly the same as(RC209651).

Sequence:

Restriction Sites: Sgfl-Rsrll

Cloning Scheme:





 $[\]ensuremath{^*}$ The last codon before the Stop codon of the ORF.

ACCN: NM_006454

ORF Size: 627 bp





MAD4 (MXD4) (NM_006454) Human Tagged Lenti ORF Clone - RC209651L1

OTI Disclaimer: The molecular sequence of this clone aligns with the gene accession number as a point of

reference only. However, individual transcript sequences of the same gene can differ through naturally occurring variations (e.g. polymorphisms), each with its own valid existence. This clone is substantially in agreement with the reference, but a complete review of all prevailing

variants is recommended prior to use. More info

OTI Annotation: This clone was engineered to express the complete ORF with an expression tag. Expression

varies depending on the nature of the gene.

Components: The ORF clone is ion-exchange column purified and shipped in a 2D barcoded Matrix tube

containing 10ug of transfection-ready, dried plasmid DNA (reconstitute with 100 ul of water).

Reconstitution Method: 1. Centrifuge at 5,000xg for 5min.

2. Carefully open the tube and add 100ul of sterile water to dissolve the DNA.

3. Close the tube and incubate for 10 minutes at room temperature.

4. Briefly vortex the tube and then do a quick spin (less than 5000xg) to concentrate the liquid

at the bottom.

5. Store the suspended plasmid at -20°C. The DNA is stable for at least one year from date of

shipping when stored at -20°C.

RefSeq: <u>NM 006454.2</u>

 RefSeq Size:
 3773 bp

 RefSeq ORF:
 630 bp

 Locus ID:
 10608

 UniProt ID:
 Q14582

Cytogenetics: 4p16.3

Domains: HLH

Protein Families: Druggable Genome, Transcription Factors

MW: 23.3 kDa

Gene Summary: This gene is a member of the MAD gene family . The MAD genes encode basic helix-loop-

helix-leucine zipper proteins that heterodimerize with MAX protein, forming a transcriptional

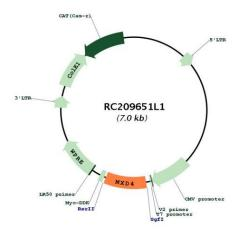
repression complex. The MAD proteins compete for MAX binding with MYC, which

heterodimerizes with MAX forming a transcriptional activation complex. Studies in rodents suggest that the MAD genes are tumor suppressors and contribute to the regulation of cell

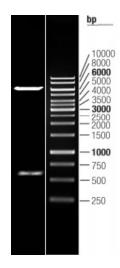
growth in differentiating tissues. [provided by RefSeq, Jul 2008]



Product images:



Circular map for RC209651L1



Double digestion of RC209651L1 using Sgfl and Rsrll $\,$