

Product datasheet for RC209650L4

9620 Medical Center Drive, Ste 200 Rockville, MD 20850, US Phone: +1-888-267-4436 https://www.origene.com techsupport@origene.com EU: info-de@origene.com CN: techsupport@origene.cn

OriGene Technologies, Inc.

OTUB2 (NM_023112) Human Tagged Lenti ORF Clone

Product data:

Product Type: Expression Plasmids

Product Name: OTUB2 (NM 023112) Human Tagged Lenti ORF Clone

Tag: mGFP Symbol: OTUB2

Synonyms: C14orf137; OTB2; OTU2

Mammalian Cell Puromycin

Selection:

Vector: pLenti-C-mGFP-P2A-Puro (PS100093)

E. coli Selection: Chloramphenicol (34 ug/mL)

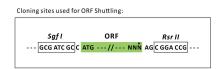
ORF Nucleotide The ORF insert of this clone is exactly the same as(RC209650).

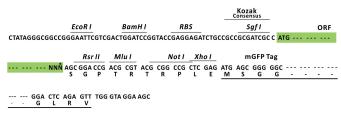
Sequence:

cc.

Sgfl-RsrII

Restriction Sites: Cloning Scheme:





^{*} The last codon before the Stop codon of the ORF

ACCN: NM_023112

ORF Size: 702 bp





OTUB2 (NM_023112) Human Tagged Lenti ORF Clone - RC209650L4

OTI Disclaimer: The molecular sequence of this clone aligns with the gene accession number as a point of

reference only. However, individual transcript sequences of the same gene can differ through naturally occurring variations (e.g. polymorphisms), each with its own valid existence. This clone is substantially in agreement with the reference, but a complete review of all prevailing

variants is recommended prior to use. More info

OTI Annotation: This clone was engineered to express the complete ORF with an expression tag. Expression

varies depending on the nature of the gene.

Components: The ORF clone is ion-exchange column purified and shipped in a 2D barcoded Matrix tube

containing 10ug of transfection-ready, dried plasmid DNA (reconstitute with 100 ul of water).

Reconstitution Method: 1. Centrifuge at 5,000xg for 5min.

2. Carefully open the tube and add 100ul of sterile water to dissolve the DNA.

3. Close the tube and incubate for 10 minutes at room temperature.

4. Briefly vortex the tube and then do a quick spin (less than 5000xg) to concentrate the liquid

at the bottom.

5. Store the suspended plasmid at -20°C. The DNA is stable for at least one year from date of

shipping when stored at -20°C.

RefSeq: <u>NM 023112.2</u>

RefSeq Size:3873 bpRefSeq ORF:705 bpLocus ID:78990

UniProt ID: Q96DC9

Cytogenetics: 14q32.12

Protein Families: Protease

MW: 27.2 kDa

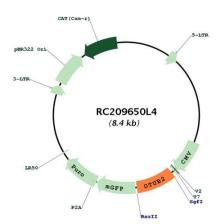
Gene Summary: This gene encodes one of several deubiquitylating enzymes. Ubiquitin modification of

proteins is needed for their stability and function; to reverse the process, deubiquityling enzymes remove ubiquitin. This protein contains an OTU domain and binds Ubal (ubiquitin aldehyde); an active cysteine protease site is present in the OTU domain. [provided by

RefSeq, Aug 2011]



Product images:



Circular map for RC209650L4