

Product datasheet for RC209385L2

SKP1 (NM_170679) Human Tagged Lenti ORF Clone

Product data:

Product Type: Expression Plasmids

Product Name: SKP1 (NM_170679) Human Tagged Lenti ORF Clone

Tag: mGFP Symbol: SKP1

Synonyms: EMC19; OCP-II; OCP2; p19A; SKP1A; TCEB1L

Mammalian Cell None

Selection:

Vector: pLenti-C-mGFP (PS100071)

E. coli Selection: Chloramphenicol (34 ug/mL)

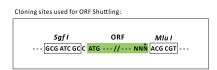
ORF Nucleotide

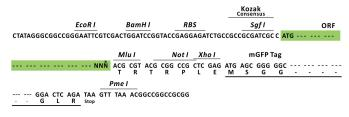
The ORF insert of this clone is exactly the same as(RC209385).

Sequence:

Restriction Sites: Sgfl-Mlul

Cloning Scheme:





^{*} The last codon before the Stop codon of the ORF.

ACCN: NM_170679

ORF Size: 489 bp



OriGene Technologies, Inc. 9620 Medical Center Drive, Ste 200

Rockville, MD 20850, US Phone: +1-888-267-4436 https://www.origene.com techsupport@origene.com EU: info-de@origene.com

CN: techsupport@origene.cn

SKP1 (NM_170679) Human Tagged Lenti ORF Clone - RC209385L2

OTI Disclaimer: The molecular sequence of this clone aligns with the gene accession number as a point of

reference only. However, individual transcript sequences of the same gene can differ through naturally occurring variations (e.g. polymorphisms), each with its own valid existence. This clone is substantially in agreement with the reference, but a complete review of all prevailing

variants is recommended prior to use. More info

OTI Annotation: This clone was engineered to express the complete ORF with an expression tag. Expression

varies depending on the nature of the gene.

Components: The ORF clone is ion-exchange column purified and shipped in a 2D barcoded Matrix tube

containing 10ug of transfection-ready, dried plasmid DNA (reconstitute with 100 ul of water).

Reconstitution Method: 1. Centrifuge at 5,000xg for 5min.

2. Carefully open the tube and add 100ul of sterile water to dissolve the DNA.

3. Close the tube and incubate for 10 minutes at room temperature.

4. Briefly vortex the tube and then do a quick spin (less than 5000xg) to concentrate the liquid

at the bottom.

5. Store the suspended plasmid at -20°C. The DNA is stable for at least one year from date of

shipping when stored at -20°C.

RefSeq: <u>NM 170679.1</u>

RefSeq Size: 1486 bp RefSeq ORF: 492 bp

Locus ID: 6500

UniProt ID: P63208

Cytogenetics: 5q31.1

Protein Families: Druggable Genome

Protein Pathways: Cell cycle, Oocyte meiosis, TGF-beta signaling pathway, Ubiquitin mediated proteolysis, Wnt

signaling pathway

MW: 18.5 kDa

Gene Summary: This gene encodes a component of SCF complexes, which are composed of this protein, cullin

1, a ring-box protein, and one member of the F-box family of proteins. This protein binds directly to the F-box motif found in F-box proteins. SCF complexes are involved in the

regulated ubiquitination of specific protein substrates, which targets them for degradation by

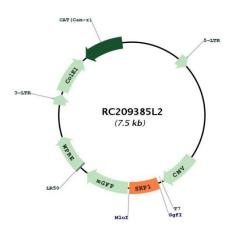
the proteosome. Specific F-box proteins recognize different target protein(s), and many

specific SCF substrates have been identified including regulators of cell cycle progression and development. Studies have also characterized the protein as an RNA polymerase II elongation

factor. Alternative splicing of this gene results in two transcript variants. A related pseudogene has been identified on chromosome 7. [provided by RefSeq, Jul 2008]



Product images:



Circular map for RC209385L2