

Product datasheet for RC209112L2

9620 Medical Center Drive, Ste 200 Rockville, MD 20850, US Phone: +1-888-267-4436 https://www.origene.com techsupport@origene.com EU: info-de@origene.com CN: techsupport@origene.cn

OriGene Technologies, Inc.

OSBPL7 (NM_145798) Human Tagged Lenti ORF Clone

Product data:

Product Type: Expression Plasmids

Product Name: OSBPL7 (NM_145798) Human Tagged Lenti ORF Clone

Tag:mGFPSymbol:OSBPL7Synonyms:ORP7

Selection:

Mammalian Cell

Vector: pLenti-C-mGFP (PS100071)

None

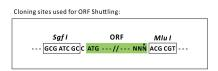
E. coli Selection: Chloramphenicol (34 ug/mL)

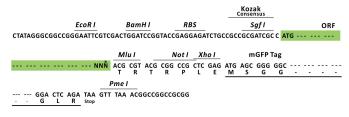
ORF Nucleotide The ORF insert of this clone is exactly the same as(RC209112).

Sequence:

Restriction Sites: Sgfl-Mlul

Cloning Scheme:





^{*} The last codon before the Stop codon of the ORF.

ACCN: NM_145798

ORF Size: 2526 bp





OSBPL7 (NM_145798) Human Tagged Lenti ORF Clone - RC209112L2

OTI Disclaimer: The molecular sequence of this clone aligns with the gene accession number as a point of

reference only. However, individual transcript sequences of the same gene can differ through naturally occurring variations (e.g. polymorphisms), each with its own valid existence. This clone is substantially in agreement with the reference, but a complete review of all prevailing

variants is recommended prior to use. More info

OTI Annotation: This clone was engineered to express the complete ORF with an expression tag. Expression

varies depending on the nature of the gene.

Components: The ORF clone is ion-exchange column purified and shipped in a 2D barcoded Matrix tube

containing 10ug of transfection-ready, dried plasmid DNA (reconstitute with 100 ul of water).

Reconstitution Method: 1. Centrifuge at 5,000xg for 5min.

2. Carefully open the tube and add 100ul of sterile water to dissolve the DNA.

3. Close the tube and incubate for 10 minutes at room temperature.

4. Briefly vortex the tube and then do a quick spin (less than 5000xg) to concentrate the liquid

at the bottom.

5. Store the suspended plasmid at -20°C. The DNA is stable for at least one year from date of

shipping when stored at -20°C.

RefSeq: NM 145798.2

 RefSeq Size:
 3674 bp

 RefSeq ORF:
 2529 bp

 Locus ID:
 114881

 UniProt ID:
 Q9BZF2

 Cytogenetics:
 17q21.32

Domains: Oxysterol BP, PH

MW: 95.3 kDa

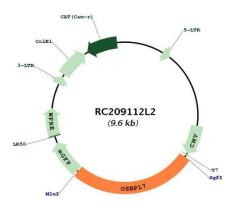
Gene Summary: This gene encodes a member of the oxysterol-binding protein (OSBP) family, a group of

intracellular lipid receptors. Like most members, the encoded protein contains an N-terminal pleckstrin homology domain and a highly conserved C-terminal OSBP-like sterol-binding domain. Two transcript variants encoding the same isoform have been identified. [provided

by RefSeq, Jul 2008]



Product images:



Circular map for RC209112L2