

## Product datasheet for RC209009L3

#### 9620 Medical Center Drive, Ste 200 Rockville, MD 20850, US Phone: +1-888-267-4436 https://www.origene.com techsupport@origene.com EU: info-de@origene.com CN: techsupport@origene.cn

OriGene Technologies, Inc.

## PM20D1 (NM\_152491) Human Tagged Lenti ORF Clone

**Product data:** 

**Product Type:** Expression Plasmids

Product Name: PM20D1 (NM\_152491) Human Tagged Lenti ORF Clone

Tag: Myc-DDK
Symbol: PM20D1
Synonyms: Cps1

Mammalian Cell Purom

Selection:

Puromycin

**Vector:** pLenti-C-Myc-DDK-P2A-Puro (PS100092)

E. coli Selection: Chloramphenicol (34 ug/mL)

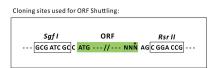
ORF Nucleotide The ORF insert of this

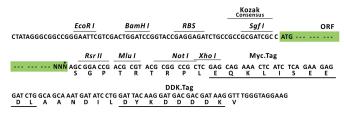
Sequence:

The ORF insert of this clone is exactly the same as(RC209009).

**Restriction Sites:** Sgfl-Rsrll

**Cloning Scheme:** 





st The last codon before the Stop codon of the ORF.

**ACCN:** NM\_152491

ORF Size: 1506 bp





### PM20D1 (NM\_152491) Human Tagged Lenti ORF Clone - RC209009L3

**OTI Disclaimer:** The molecular sequence of this clone aligns with the gene accession number as a point of

reference only. However, individual transcript sequences of the same gene can differ through naturally occurring variations (e.g. polymorphisms), each with its own valid existence. This clone is substantially in agreement with the reference, but a complete review of all prevailing

variants is recommended prior to use. More info

**OTI Annotation:** This clone was engineered to express the complete ORF with an expression tag. Expression

varies depending on the nature of the gene.

**Components:** The ORF clone is ion-exchange column purified and shipped in a 2D barcoded Matrix tube

containing 10ug of transfection-ready, dried plasmid DNA (reconstitute with 100 ul of water).

**Reconstitution Method:** 1. Centrifuge at 5,000xg for 5min.

2. Carefully open the tube and add 100ul of sterile water to dissolve the DNA.

3. Close the tube and incubate for 10 minutes at room temperature.

4. Briefly vortex the tube and then do a quick spin (less than 5000xg) to concentrate the liquid

at the bottom.

5. Store the suspended plasmid at -20°C. The DNA is stable for at least one year from date of

shipping when stored at -20°C.

**RefSeq:** <u>NM 152491.3</u>

 RefSeq Size:
 2200 bp

 RefSeq ORF:
 1509 bp

 Locus ID:
 148811

 UniProt ID:
 Q6GTS8

 Cytogenetics:
 1q32.1

**Protein Families:** Transmembrane

**MW:** 55.8 kDa

Gene Summary: Bidirectional N-fatty-acyl amino acid synthase/hydrolase that regulates the production of N-

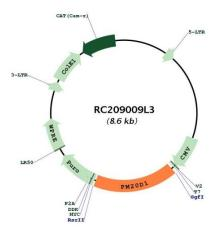
fatty-acyl amino acids. These metabolites are endogenous chemical uncouplers of

mitochondrial respiration. In an UCP1-independent manner, maybe through interaction with mitochondrial transporters, they promote proton leakage into the mitochondrial matrix. Thereby, this secreted protein may indirectly regulate the bodily dissipation of chemical

energy as heat through thermogenic respiration.[UniProtKB/Swiss-Prot Function]



# **Product images:**



Circular map for RC209009L3