

Product datasheet for RC208693L4

OriGene Technologies, Inc.

9620 Medical Center Drive, Ste 200 Rockville, MD 20850, US Phone: +1-888-267-4436 https://www.origene.com techsupport@origene.com EU: info-de@origene.com CN: techsupport@origene.cn

Adiponectin Receptor 2 (ADIPOR2) (NM_024551) Human Tagged Lenti ORF Clone

Product data:

Product Type: Expression Plasmids

Product Name: Adiponectin Receptor 2 (ADIPOR2) (NM_024551) Human Tagged Lenti ORF Clone

Tag: mGFP

Symbol: Adiponectin Receptor 2

Synonyms: ACDCR2; PAQR2

Mammalian Cell

Selection:

Puromycin

Vector: pLenti-C-mGFP-P2A-Puro (PS100093)

E. coli Selection: Chloramphenicol (34 ug/mL)

ORF Nucleotide

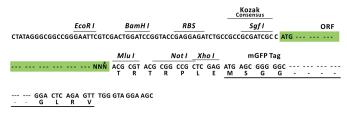
The ORF insert of this clone is exactly the same as(RC208693).

Sequence:

Restriction Sites: Sgfl-Mlul

Cloning Scheme:





^{*} The last codon before the Stop codon of the ORF

ACCN: NM_024551

ORF Size: 1158 bp



Adiponectin Receptor 2 (ADIPOR2) (NM_024551) Human Tagged Lenti ORF Clone - RC208693L4

OTI Disclaimer: The molecular sequence of this clone aligns with the gene accession number as a point of

reference only. However, individual transcript sequences of the same gene can differ through naturally occurring variations (e.g. polymorphisms), each with its own valid existence. This clone is substantially in agreement with the reference, but a complete review of all prevailing

variants is recommended prior to use. More info

OTI Annotation: This clone was engineered to express the complete ORF with an expression tag. Expression

varies depending on the nature of the gene.

Components: The ORF clone is ion-exchange column purified and shipped in a 2D barcoded Matrix tube

containing 10ug of transfection-ready, dried plasmid DNA (reconstitute with 100 ul of water).

Reconstitution Method: 1. Centrifuge at 5,000xg for 5min.

2. Carefully open the tube and add 100ul of sterile water to dissolve the DNA.

3. Close the tube and incubate for 10 minutes at room temperature.

4. Briefly vortex the tube and then do a quick spin (less than 5000xg) to concentrate the liquid

at the bottom.

5. Store the suspended plasmid at -20°C. The DNA is stable for at least one year from date of

shipping when stored at -20°C.

RefSeq: <u>NM 024551.2</u>

 RefSeq Size:
 3982 bp

 RefSeq ORF:
 1161 bp

 Locus ID:
 79602

 UniProt ID:
 Q86V24

 Cytogenetics:
 12p13.33

Domains: UPF0073

Protein Families: Druggable Genome, Transmembrane

Protein Pathways: Adipocytokine signaling pathway

MW: 43.9 kDa

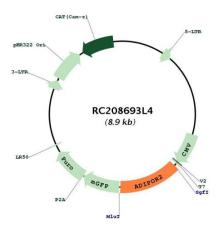
Gene Summary: The adiponectin receptors, ADIPOR1 (MIM 607945) and ADIPOR2, serve as receptors for

globular and full-length adiponectin (MIM 605441) and mediate increased AMPK (see MIM 602739) and PPAR-alpha (PPARA; MIM 170998) ligand activities, as well as fatty acid oxidation and glucose uptake by adiponectin (Yamauchi et al., 2003 [PubMed 12802337]).[supplied by

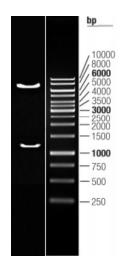
OMIM, Mar 2008]



Product images:



Circular map for RC208693L4



Double digestion of RC208693L4 using Sgfl and Mlul $\,$