

Product datasheet for RC208048L1

9620 Medical Center Drive, Ste 200 Rockville, MD 20850, US Phone: +1-888-267-4436

OriGene Technologies, Inc.

Phone: +1-888-267-4436 https://www.origene.com techsupport@origene.com EU: info-de@origene.com CN: techsupport@origene.cn

HOXA11 (NM_005523) Human Tagged Lenti ORF Clone

Product data:

Product Type: Expression Plasmids

Product Name: HOXA11 (NM_005523) Human Tagged Lenti ORF Clone

Tag: Myc-DDK
Symbol: HOXA11

Synonyms: HOX1; HOX1I; RUSAT1

Mammalian Cell None

Selection:

Vector:pLenti-C-Myc-DDK (PS100064)E. coli Selection:Chloramphenicol (34 ug/mL)

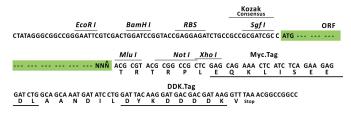
ORF Nucleotide The ORF insert of this clone is exactly the same as(RC208048).

Sequence:

Restriction Sites: Sgfl-Mlul

Cloning Scheme:





^{*} The last codon before the Stop codon of the ORF.

ACCN: NM_005523

ORF Size: 939 bp





HOXA11 (NM_005523) Human Tagged Lenti ORF Clone - RC208048L1

OTI Disclaimer: The molecular sequence of this clone aligns with the gene accession number as a point of

reference only. However, individual transcript sequences of the same gene can differ through naturally occurring variations (e.g. polymorphisms), each with its own valid existence. This clone is substantially in agreement with the reference, but a complete review of all prevailing

variants is recommended prior to use. More info

OTI Annotation: This clone was engineered to express the complete ORF with an expression tag. Expression

varies depending on the nature of the gene.

Components: The ORF clone is ion-exchange column purified and shipped in a 2D barcoded Matrix tube

containing 10ug of transfection-ready, dried plasmid DNA (reconstitute with 100 ul of water).

Reconstitution Method: 1. Centrifuge at 5,000xg for 5min.

2. Carefully open the tube and add 100ul of sterile water to dissolve the DNA.

3. Close the tube and incubate for 10 minutes at room temperature.

4. Briefly vortex the tube and then do a quick spin (less than 5000xg) to concentrate the liquid

at the bottom.

5. Store the suspended plasmid at -20°C. The DNA is stable for at least one year from date of

shipping when stored at -20°C.

RefSeq: <u>NM 005523.4</u>

 RefSeq Size:
 2295 bp

 RefSeq ORF:
 942 bp

 Locus ID:
 3207

 UniProt ID:
 P31270

Protein Families: Transcription Factors

7p15.2

MW: 34.3 kDa

Cytogenetics:

Gene Summary: In vertebrates, the genes encoding the class of transcription factors called homeobox genes

are found in clusters named A, B, C, and D on four separate chromosomes. Expression of these proteins is spatially and temporally regulated during embryonic development. This gene is part of the A cluster on chromosome 7 and encodes a DNA-binding transcription factor which may regulate gene expression, morphogenesis, and differentiation. This gene is

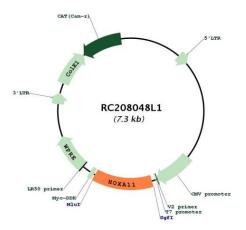
involved in the regulation of uterine development and is required for female fertility.

Mutations in this gene can cause radio-ulnar synostosis with amegakaryocytic

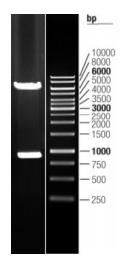
thrombocytopenia. [provided by RefSeq, Jul 2008]



Product images:



Circular map for RC208048L1



Double digestion of RC208048L1 using Sgfl and Mlul $\,$