

Product datasheet for RC207949L4

9620 Medical Center Drive, Ste 200 Rockville, MD 20850, US Phone: +1-888-267-4436 https://www.origene.com techsupport@origene.com EU: info-de@origene.com

CN: techsupport@origene.cn

OriGene Technologies, Inc.

LRRTM1 (NM_178839) Human Tagged Lenti ORF Clone

Product data:

Product Type: Expression Plasmids

Product Name: LRRTM1 (NM_178839) Human Tagged Lenti ORF Clone

Tag: mGFP

Symbol: LRRTM1

Mammalian Cell

Selection:

Puromycin

Vector: pLenti-C-mGFP-P2A-Puro (PS100093)

E. coli Selection: Chloramphenicol (34 ug/mL)

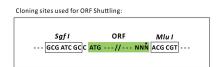
ORF Nucleotide

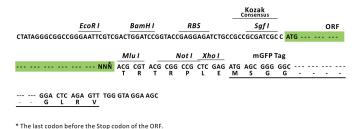
The ORF insert of this clone is exactly the same as(RC207949).

Sequence:

Restriction Sites: Sgfl-Mlul

Cloning Scheme:





ACCN: NM_178839

ORF Size: 1566 bp





LRRTM1 (NM_178839) Human Tagged Lenti ORF Clone - RC207949L4

OTI Disclaimer: The molecular sequence of this clone aligns with the gene accession number as a point of

reference only. However, individual transcript sequences of the same gene can differ through naturally occurring variations (e.g. polymorphisms), each with its own valid existence. This clone is substantially in agreement with the reference, but a complete review of all prevailing

variants is recommended prior to use. More info

OTI Annotation: This clone was engineered to express the complete ORF with an expression tag. Expression

varies depending on the nature of the gene.

Components: The ORF clone is ion-exchange column purified and shipped in a 2D barcoded Matrix tube

containing 10ug of transfection-ready, dried plasmid DNA (reconstitute with 100 ul of water).

Reconstitution Method: 1. Centrifuge at 5,000xg for 5min.

2. Carefully open the tube and add 100ul of sterile water to dissolve the DNA.

3. Close the tube and incubate for 10 minutes at room temperature.

4. Briefly vortex the tube and then do a quick spin (less than 5000xg) to concentrate the liquid

at the bottom.

5. Store the suspended plasmid at -20°C. The DNA is stable for at least one year from date of

shipping when stored at -20°C.

RefSeq: NM 178839.4, NP 849161.1

 RefSeq Size:
 2217 bp

 RefSeq ORF:
 1569 bp

 Locus ID:
 347730

 UniProt ID:
 Q86UE6

Cytogenetics: 2p12

Protein Families: Transmembrane

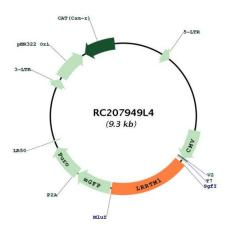
MW: 58.6 kDa

Gene Summary: Exhibits strong synaptogenic activity, restricted to excitatory presynaptic differentiation,

acting at both pre- and postsynaptic level.[UniProtKB/Swiss-Prot Function]



Product images:



Circular map for RC207949L4