

## Product datasheet for RC207691L2

#### Rockville, MD 20850, US Phone: +1-888-267-4436 https://www.origene.com techsupport@origene.com EU: info-de@origene.com CN: techsupport@origene.cn

OriGene Technologies, Inc. 9620 Medical Center Drive, Ste 200

## WNT7B (NM\_058238) Human Tagged Lenti ORF Clone

**Product data:** 

**Product Type: Expression Plasmids** 

**Product Name:** WNT7B (NM\_058238) Human Tagged Lenti ORF Clone

Tag: Symbol: WNT7B **Mammalian Cell** 

Selection:

None

Vector:

pLenti-C-mGFP (PS100071)

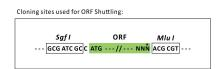
E. coli Selection: Chloramphenicol (34 ug/mL) **ORF Nucleotide** 

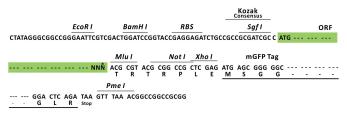
The ORF insert of this clone is exactly the same as(RC207691).

Sequence:

**Restriction Sites:** Sgfl-Mlul

**Cloning Scheme:** 





<sup>\*</sup> The last codon before the Stop codon of the ORF.

ACCN: NM\_058238 **ORF Size:** 1047 bp





### WNT7B (NM\_058238) Human Tagged Lenti ORF Clone - RC207691L2

**OTI Disclaimer:** The molecular sequence of this clone aligns with the gene accession number as a point of

reference only. However, individual transcript sequences of the same gene can differ through naturally occurring variations (e.g. polymorphisms), each with its own valid existence. This clone is substantially in agreement with the reference, but a complete review of all prevailing

variants is recommended prior to use. More info

**OTI Annotation:** This clone was engineered to express the complete ORF with an expression tag. Expression

varies depending on the nature of the gene.

**Components:** The ORF clone is ion-exchange column purified and shipped in a 2D barcoded Matrix tube

containing 10ug of transfection-ready, dried plasmid DNA (reconstitute with 100 ul of water).

**Reconstitution Method:** 1. Centrifuge at 5,000xg for 5min.

2. Carefully open the tube and add 100ul of sterile water to dissolve the DNA.

3. Close the tube and incubate for 10 minutes at room temperature.

4. Briefly vortex the tube and then do a quick spin (less than 5000xg) to concentrate the liquid

at the bottom.

5. Store the suspended plasmid at -20°C. The DNA is stable for at least one year from date of

shipping when stored at -20°C.

**RefSeq:** <u>NM 058238.1</u>

 RefSeq Size:
 3928 bp

 RefSeq ORF:
 1050 bp

 Locus ID:
 7477

 UniProt ID:
 P56706

 Cytogenetics:
 22q13.31

Protein Families: Adult stem cells, Cancer stem cells, ES Cell Differentiation/IPS, Secreted Protein, Stem cell

relevant signaling - Wnt Signaling pathway, Transmembrane

Protein Pathways: Basal cell carcinoma, Hedgehog signaling pathway, Melanogenesis, Pathways in cancer, Wnt

signaling pathway

MW: 39.3 kDa

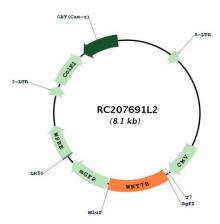
**Gene Summary:** This gene is a member of the WNT gene family, which consists of structurally related genes

that encode secreted signaling proteins. These proteins have been implicated in oncogenesis and in several developmental processes, including regulation of cell fate and patterning during embryogenesis. Among members of the human WNT family, this gene product is most

similar to WNT7A protein. [provided by RefSeq, Oct 2008]



# **Product images:**



Circular map for RC207691L2