

Product datasheet for RC207679

LY6D (NM_003695) Human Tagged ORF Clone

Product data:

Product Type: Expression Plasmids

Product Name: LY6D (NM_003695) Human Tagged ORF Clone

Tag: Myc-DDK

Symbol: LY6D

Synonyms: E48; Ly-6D

Mammalian Cell Neomycin

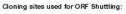
Selection:

Vector: pCMV6-Entry (PS100001)


E. coli Selection: Kanamycin (25 ug/mL)

Restriction Sites: Sgfl-Mlul

Cloning Scheme:







	ECOR V							Flag. Tag								Pme I		rse i
GAT	CTG	GCA	GCA	AAT	GAT	ATC	CTG	GAT	TAC	AAG	GAT	GAC	GAC	GAT	AAG	GTT	TAA	ACGGCCGGCC
D	L	A	A	N	D	I	L	D	Y	K	D	D	D	D	K	v	Stop	

^{*} The last codon before the Stop codon of the ORF

ACCN: NM_003695

ORF Size: 384 bp



OriGene Technologies, Inc. 9620 Medical Center Drive, Ste 200

CN: techsupport@origene.cn

Rockville, MD 20850, US Phone: +1-888-267-4436 https://www.origene.com techsupport@origene.com EU: info-de@origene.com

LY6D (NM_003695) Human Tagged ORF Clone - RC207679

OTI Disclaimer: The molecular sequence of this clone aligns with the gene accession number as a point of

reference only. However, individual transcript sequences of the same gene can differ through naturally occurring variations (e.g. polymorphisms), each with its own valid existence. This clone is substantially in agreement with the reference, but a complete review of all prevailing

variants is recommended prior to use. More info

OTI Annotation: This clone was engineered to express the complete ORF with an expression tag. Expression

varies depending on the nature of the gene.

Components: The ORF clone is ion-exchange column purified and shipped in a 2D barcoded Matrix tube

containing 10ug of transfection-ready, dried plasmid DNA (reconstitute with 100 ul of water).

Reconstitution Method: 1. Centrifuge at 5,000xg for 5min.

2. Carefully open the tube and add 100ul of sterile water to dissolve the DNA.

3. Close the tube and incubate for 10 minutes at room temperature.

4. Briefly vortex the tube and then do a quick spin (less than 5000xg) to concentrate the liquid

at the bottom.

5. Store the suspended plasmid at -20°C. The DNA is stable for at least one year from date of

shipping when stored at -20°C.

RefSeq: <u>NM 003695.3</u>

RefSeq Size: 806 bp RefSeq ORF: 387 bp

Locus ID: 8581

UniProt ID: Q14210
Cytogenetics: 8q24.3

Protein Families: Transmembrane

MW: 13.3 kDa

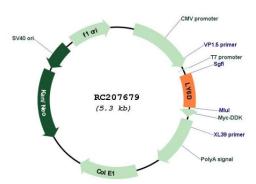
Gene Summary: May act as a specification marker at earliest stage specification of lymphocytes between B-

and T-cell development. Marks the earliest stage of B-cell specification. [UniProtKB/Swiss-Prot

Function]



Product images:



Circular map for RC207679