

Product datasheet for RC207624L4

OriGene Technologies, Inc.

9620 Medical Center Drive, Ste 200 Rockville, MD 20850, US Phone: +1-888-267-4436 https://www.origene.com techsupport@origene.com EU: info-de@origene.com CN: techsupport@origene.cn

CHRNA5 (NM_000745) Human Tagged Lenti ORF Clone

Product data:

Product Type: Expression Plasmids

Product Name: CHRNA5 (NM_000745) Human Tagged Lenti ORF Clone

Tag: mGFP

Symbol: CHRNA5

Synonyms: LNCR2

Mammalian Cell Puromycin

Selection:

Vector: pLenti-C-mGFP-P2A-Puro (PS100093)

Sgfl-RsrII

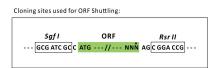
E. coli Selection: Chloramphenicol (34 ug/mL)

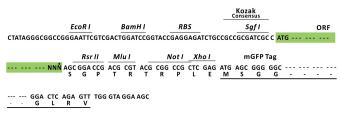
ORF Nucleotide The ORF insert of this clone is exactly the same as(RC207624).

Sequence:

1-----

Restriction Sites: Cloning Scheme:





 $[\]ensuremath{^*}$ The last codon before the Stop codon of the ORF.

ACCN: NM_000745

ORF Size: 1404 bp





CHRNA5 (NM_000745) Human Tagged Lenti ORF Clone - RC207624L4

OTI Disclaimer: The molecular sequence of this clone aligns with the gene accession number as a point of

reference only. However, individual transcript sequences of the same gene can differ through naturally occurring variations (e.g. polymorphisms), each with its own valid existence. This clone is substantially in agreement with the reference, but a complete review of all prevailing

variants is recommended prior to use. More info

OTI Annotation: This clone was engineered to express the complete ORF with an expression tag. Expression

varies depending on the nature of the gene.

Components: The ORF clone is ion-exchange column purified and shipped in a 2D barcoded Matrix tube

containing 10ug of transfection-ready, dried plasmid DNA (reconstitute with 100 ul of water).

Reconstitution Method: 1. Centrifuge at 5,000xg for 5min.

2. Carefully open the tube and add 100ul of sterile water to dissolve the DNA.

3. Close the tube and incubate for 10 minutes at room temperature.

4. Briefly vortex the tube and then do a quick spin (less than 5000xg) to concentrate the liquid

at the bottom.

5. Store the suspended plasmid at -20°C. The DNA is stable for at least one year from date of

shipping when stored at -20°C.

RefSeq: <u>NM 000745.2</u>

 RefSeq Size:
 3646 bp

 RefSeq ORF:
 1407 bp

 Locus ID:
 1138

 UniProt ID:
 P30532

Cytogenetics: 15q25.1

Domains: Neur_chan_memb, Neur_chan_LBD

Protein Families: Druggable Genome, Ion Channels: Cys-loop Receptors, Transmembrane

MW: 53.1 kDa

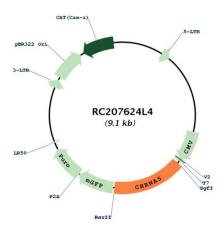
Gene Summary: The protein encoded by this gene is a nicotinic acetylcholine receptor subunit and a member

of a superfamily of ligand-gated ion channels that mediate fast signal transmission at synapses. These receptors are thought to be heteropentamers composed of separate but similar subunits. Defects in this gene have been linked to susceptibility to lung cancer type 2

(LNCR2).[provided by RefSeq, Jun 2010]



Product images:



Circular map for RC207624L4