

Product datasheet for RC207602L4

OriGene Technologies, Inc.

9620 Medical Center Drive, Ste 200 Rockville, MD 20850, US Phone: +1-888-267-4436 https://www.origene.com techsupport@origene.com EU: info-de@origene.com CN: techsupport@origene.cn

SP2 transcription factor (SP2) (NM_003110) Human Tagged Lenti ORF Clone

Product data:

Product Type: Expression Plasmids

Product Name: SP2 transcription factor (SP2) (NM_003110) Human Tagged Lenti ORF Clone

Tag: mGFP

Symbol: SP2 transcription factor

Mammalian Cell Puro

Selection:

Puromycin

Vector: pLenti-C-mGFP-P2A-Puro (PS100093)

E. coli Selection: Chloramphenicol (34 ug/mL)

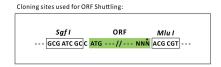
ORF Nucleotide

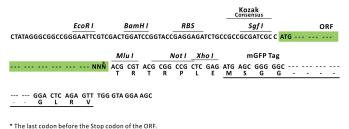
The ORF insert of this clone is exactly the same as(RC207602).

Sequence:

Restriction Sites: Sgfl-Mlul

Cloning Scheme:





ACCN: NM_003110

ORF Size: 1818 bp

SP2 transcription factor (SP2) (NM_003110) Human Tagged Lenti ORF Clone - RC207602L4

OTI Disclaimer: The molecular sequence of this clone aligns with the gene accession number as a point of

reference only. However, individual transcript sequences of the same gene can differ through naturally occurring variations (e.g. polymorphisms), each with its own valid existence. This clone is substantially in agreement with the reference, but a complete review of all prevailing

variants is recommended prior to use. More info

OTI Annotation: This clone was engineered to express the complete ORF with an expression tag. Expression

varies depending on the nature of the gene.

Components: The ORF clone is ion-exchange column purified and shipped in a 2D barcoded Matrix tube

containing 10ug of transfection-ready, dried plasmid DNA (reconstitute with 100 ul of water).

Reconstitution Method: 1. Centrifuge at 5,000xg for 5min.

2. Carefully open the tube and add 100ul of sterile water to dissolve the DNA.

3. Close the tube and incubate for 10 minutes at room temperature.

4. Briefly vortex the tube and then do a quick spin (less than 5000xg) to concentrate the liquid

at the bottom.

5. Store the suspended plasmid at -20°C. The DNA is stable for at least one year from date of

shipping when stored at -20°C.

RefSeq: <u>NM 003110.5</u>, <u>NP 003101.3</u>

 RefSeq Size:
 3132 bp

 RefSeq ORF:
 1842 bp

 Locus ID:
 6668

 UniProt ID:
 Q02086

Cytogenetics: 17q21.32 Domains: zf-C2H2

Protein Families: Transcription Factors

MW: 64.2 kDa

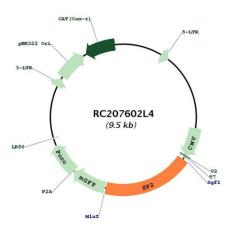
Gene Summary: This gene encodes a member of the Sp subfamily of Sp/XKLF transcription factors. Sp family

proteins are sequence-specific DNA-binding proteins characterized by an amino-terminal trans-activation domain and three carboxy-terminal zinc finger motifs. This protein contains the least conserved DNA-binding domain within the Sp subfamily of proteins, and its DNA sequence specificity differs from the other Sp proteins. It localizes primarily within subnuclear foci associated with the nuclear matrix, and can activate or in some cases repress expression

from different promoters. [provided by RefSeq, Jul 2008]



Product images:



Circular map for RC207602L4