

Product datasheet for RC207570L2

9620 Medical Center Drive, Ste 200 Rockville, MD 20850, US Phone: +1-888-267-4436 https://www.origene.com techsupport@origene.com EU: info-de@origene.com CN: techsupport@origene.cn

OriGene Technologies, Inc.

GPR55 (NM_005683) Human Tagged Lenti ORF Clone

Product data:

Product Type: Expression Plasmids

Product Name: GPR55 (NM_005683) Human Tagged Lenti ORF Clone

Tag: mGFP
Symbol: GPR55
Synonyms: LPIR1
Mammalian Cell None

Selection:

Vector: pLenti-C-mGFP (PS100071)

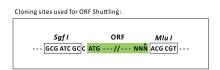
E. coli Selection: Chloramphenicol (34 ug/mL)

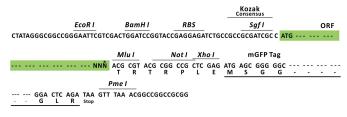
ORF Nucleotide The ORF insert of this clone is exactly the same as(RC207570).

Sequence:

Restriction Sites: Sgfl-Mlul

Cloning Scheme:





st The last codon before the Stop codon of the ORF.

ACCN: NM_005683

ORF Size: 957 bp





GPR55 (NM_005683) Human Tagged Lenti ORF Clone - RC207570L2

OTI Disclaimer: The molecular sequence of this clone aligns with the gene accession number as a point of

reference only. However, individual transcript sequences of the same gene can differ through naturally occurring variations (e.g. polymorphisms), each with its own valid existence. This clone is substantially in agreement with the reference, but a complete review of all prevailing

variants is recommended prior to use. More info

OTI Annotation: This clone was engineered to express the complete ORF with an expression tag. Expression

varies depending on the nature of the gene.

Components: The ORF clone is ion-exchange column purified and shipped in a 2D barcoded Matrix tube

containing 10ug of transfection-ready, dried plasmid DNA (reconstitute with 100 ul of water).

Reconstitution Method: 1. Centrifuge at 5,000xg for 5min.

2. Carefully open the tube and add 100ul of sterile water to dissolve the DNA.

3. Close the tube and incubate for 10 minutes at room temperature.

4. Briefly vortex the tube and then do a quick spin (less than 5000xg) to concentrate the liquid

at the bottom.

5. Store the suspended plasmid at -20°C. The DNA is stable for at least one year from date of

shipping when stored at -20°C.

RefSeq: <u>NM 005683.3</u>

 RefSeq Size:
 3828 bp

 RefSeq ORF:
 960 bp

 Locus ID:
 9290

 UniProt ID:
 Q9Y2T6

Cytogenetics: 2q37.1

Protein Families: Druggable Genome, GPCR, Transmembrane

MW: 36.6 kDa

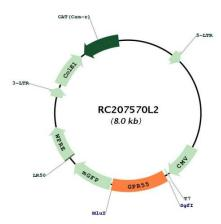
Gene Summary: This gene belongs to the G-protein-coupled receptor superfamily. The encoded integral

membrane protein is a likely cannabinoid receptor. It may be involved in several physiological and pathological processes by activating a variety of signal transduction pathways. [provided

by RefSeq, Aug 2013]



Product images:



Circular map for RC207570L2