

Product datasheet for RC207476L1

SNX16 (NM_152836) Human Tagged Lenti ORF Clone

Product data:

Product Type: Expression Plasmids

Product Name: SNX16 (NM_152836) Human Tagged Lenti ORF Clone

Tag: Myc-DDK
Symbol: SNX16

Mammalian Cell None

Selection:

Vector:

pLenti-C-Myc-DDK (PS100064)

E. coli Selection: Chloramphenicol (34 ug/mL)

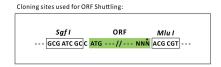
ORF Nucleotide

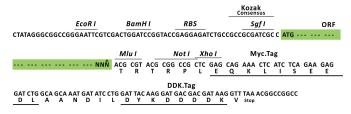
The ORF insert of this clone is exactly the same as(RC207476).

Sequence:

Restriction Sites: Sgfl-Mlul

Cloning Scheme:





^{*} The last codon before the Stop codon of the ORF.

ACCN: NM_152836 **ORF Size:** 1032 bp



OriGene Technologies, Inc. 9620 Medical Center Drive, Ste 200

CN: techsupport@origene.cn

Rockville, MD 20850, US Phone: +1-888-267-4436 https://www.origene.com techsupport@origene.com EU: info-de@origene.com



SNX16 (NM_152836) Human Tagged Lenti ORF Clone - RC207476L1

OTI Disclaimer: The molecular sequence of this clone aligns with the gene accession number as a point of

reference only. However, individual transcript sequences of the same gene can differ through naturally occurring variations (e.g. polymorphisms), each with its own valid existence. This clone is substantially in agreement with the reference, but a complete review of all prevailing

variants is recommended prior to use. More info

OTI Annotation: This clone was engineered to express the complete ORF with an expression tag. Expression

varies depending on the nature of the gene.

Components: The ORF clone is ion-exchange column purified and shipped in a 2D barcoded Matrix tube

containing 10ug of transfection-ready, dried plasmid DNA (reconstitute with 100 ul of water).

Reconstitution Method: 1. Centrifuge at 5,000xg for 5min.

2. Carefully open the tube and add 100ul of sterile water to dissolve the DNA.

3. Close the tube and incubate for 10 minutes at room temperature.

4. Briefly vortex the tube and then do a quick spin (less than 5000xg) to concentrate the liquid

at the bottom.

5. Store the suspended plasmid at -20°C. The DNA is stable for at least one year from date of

shipping when stored at -20°C.

RefSeq: <u>NM 152836.1</u>

 RefSeq Size:
 3225 bp

 RefSeq ORF:
 1035 bp

 Locus ID:
 64089

 UniProt ID:
 P57768

Cytogenetics: 8q21.13

Domains: PX

MW: 39.2 kDa

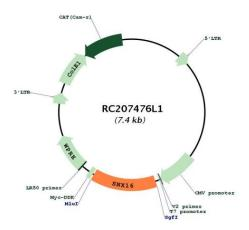
Gene Summary: This gene encodes a member of the sorting nexin family. Members of this family contain a

phox (PX) domain, which is a phosphoinositide binding domain, and are involved in intracellular trafficking. The protein encoded by this gene associates with late endosome membranes as is involved in tubule formation, cholesterol transport, and transport of tetraspanin CD81. The encoded protein also inhibits cell migration and tumorigenesis.

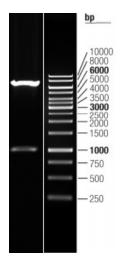
[provided by RefSeq, Jan 2017]



Product images:



Circular map for RC207476L1



Double digestion of RC207476L1 using Sgfl and Mlul $\,$