

## Product datasheet for RC207444L2

#### OriGene Technologies, Inc.

9620 Medical Center Drive, Ste 200 Rockville, MD 20850, US Phone: +1-888-267-4436 https://www.origene.com techsupport@origene.com EU: info-de@origene.com CN: techsupport@origene.cn

## CaMKI gamma (CAMK1G) (NM\_020439) Human Tagged Lenti ORF Clone

#### **Product data:**

**Product Type:** Expression Plasmids

Product Name: CaMKI gamma (CAMK1G) (NM 020439) Human Tagged Lenti ORF Clone

Tag: mGFF

Symbol: CaMKI gamma

Synonyms: CLICK3; CLICKIII; dJ272L16.1; VWS1

Mammalian Cell None

Selection:

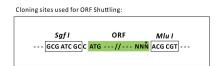
Vector:pLenti-C-mGFP (PS100071)E. coli Selection:Chloramphenicol (34 ug/mL)

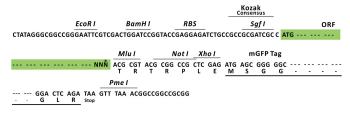
ORF Nucleotide The ORF insert of this clone is exactly the same as(RC207444).

Sequence:

Restriction Sites: Sgfl-Mlul

**Cloning Scheme:** 





<sup>\*</sup> The last codon before the Stop codon of the ORF.

**ACCN:** NM\_020439

ORF Size: 1428 bp





### CaMKI gamma (CAMK1G) (NM\_020439) Human Tagged Lenti ORF Clone - RC207444L2

**OTI Disclaimer:** The molecular sequence of this clone aligns with the gene accession number as a point of

reference only. However, individual transcript sequences of the same gene can differ through naturally occurring variations (e.g. polymorphisms), each with its own valid existence. This clone is substantially in agreement with the reference, but a complete review of all prevailing

variants is recommended prior to use. More info

**OTI Annotation:** This clone was engineered to express the complete ORF with an expression tag. Expression

varies depending on the nature of the gene.

**Components:** The ORF clone is ion-exchange column purified and shipped in a 2D barcoded Matrix tube

containing 10ug of transfection-ready, dried plasmid DNA (reconstitute with 100 ul of water).

**Reconstitution Method:** 1. Centrifuge at 5,000xg for 5min.

2. Carefully open the tube and add 100ul of sterile water to dissolve the DNA.

3. Close the tube and incubate for 10 minutes at room temperature.

4. Briefly vortex the tube and then do a quick spin (less than 5000xg) to concentrate the liquid

at the bottom.

5. Store the suspended plasmid at -20°C. The DNA is stable for at least one year from date of

shipping when stored at -20°C.

**RefSeq:** <u>NM 020439.2</u>

 RefSeq Size:
 2507 bp

 RefSeq ORF:
 1431 bp

 Locus ID:
 57172

 UniProt ID:
 Q96NX5

**Cytogenetics:** 1q32.2

**Domains:** pkinase, TyrKc, S\_TKc

**Protein Families:** Druggable Genome, Protein Kinase

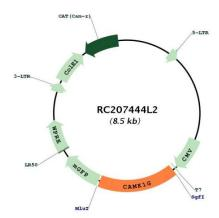
**MW:** 53.1 kDa

Gene Summary: This gene encodes a protein similar to calcium/calmodulin dependent protein kinase,

however, its exact function is not known. [provided by RefSeq, Jul 2008]



# **Product images:**



Circular map for RC207444L2