

## Product datasheet for RC207421L4

#### OriGene Technologies, Inc.

9620 Medical Center Drive, Ste 200 Rockville, MD 20850, US Phone: +1-888-267-4436 https://www.origene.com techsupport@origene.com EU: info-de@origene.com CN: techsupport@origene.cn

## AFAP (AFAP1) (NM\_021638) Human Tagged Lenti ORF Clone

**Product data:** 

**Product Type:** Expression Plasmids

Product Name: AFAP (AFAP1) (NM\_021638) Human Tagged Lenti ORF Clone

Tag: mGFP Symbol: AFAP

Synonyms: actin filament-associated protein, 110 kDa; actin filament associated protein 1; AFAP; AFAP,

AFAP-110; AFAP-110; FLJ56849; OTTHUMP00000155170

Mammalian Cell

Selection:

Puromycin

**Vector:** pLenti-C-mGFP-P2A-Puro (PS100093)

E. coli Selection: Chloramphenicol (34 ug/mL)

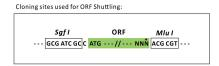
**ORF Nucleotide** 

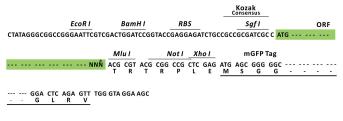
The ORF insert of this clone is exactly the same as(RC207421).

Sequence:

**Restriction Sites:** Sgfl-Mlul

**Cloning Scheme:** 





<sup>\*</sup> The last codon before the Stop codon of the ORF.

**ACCN:** NM\_021638 **ORF Size:** 2190 bp





### AFAP (AFAP1) (NM\_021638) Human Tagged Lenti ORF Clone - RC207421L4

**OTI Disclaimer:** The molecular sequence of this clone aligns with the gene accession number as a point of

reference only. However, individual transcript sequences of the same gene can differ through naturally occurring variations (e.g. polymorphisms), each with its own valid existence. This clone is substantially in agreement with the reference, but a complete review of all prevailing

variants is recommended prior to use. More info

**OTI Annotation:** This clone was engineered to express the complete ORF with an expression tag. Expression

varies depending on the nature of the gene.

**Components:** The ORF clone is ion-exchange column purified and shipped in a 2D barcoded Matrix tube

containing 10ug of transfection-ready, dried plasmid DNA (reconstitute with 100 ul of water).

**Reconstitution Method:** 1. Centrifuge at 5,000xg for 5min.

2. Carefully open the tube and add 100ul of sterile water to dissolve the DNA.

3. Close the tube and incubate for 10 minutes at room temperature.

4. Briefly vortex the tube and then do a quick spin (less than 5000xg) to concentrate the liquid

at the bottom.

5. Store the suspended plasmid at -20°C. The DNA is stable for at least one year from date of

shipping when stored at -20°C.

RefSeq: <u>NM 021638.4</u>, <u>NP 067651.2</u>

RefSeq Size: 7479 bp
RefSeq ORF: 2192 bp
Locus ID: 60312
Cytogenetics: 4p16.1
Domains: PH

**MW:** 80.7 kDa

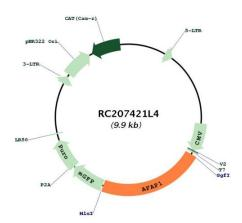
**Gene Summary:** The protein encoded by this gene is a Src binding partner. It may represent a potential

modulator of actin filament integrity in response to cellular signals, and may function as an adaptor protein by linking Src family members and/or other signaling proteins to actin filaments. Multiple transcript variants encoding different isoforms have been found for this

gene. [provided by RefSeq, Aug 2008]



# **Product images:**



Circular map for RC207421L4