

## Product datasheet for RC207215L4

# OriGene Technologies, Inc.

9620 Medical Center Drive, Ste 200 Rockville, MD 20850, US Phone: +1-888-267-4436 https://www.origene.com techsupport@origene.com EU: info-de@origene.com CN: techsupport@origene.cn

### PTK9 (TWF1) (NM\_002822) Human Tagged Lenti ORF Clone

#### **Product data:**

**Product Type:** Expression Plasmids

Product Name: PTK9 (TWF1) (NM 002822) Human Tagged Lenti ORF Clone

Tag: mGFP Symbol: PTK9

**Synonyms:** A6; PTK9

Mammalian Cell Puromycin

Selection:

**Vector:** pLenti-C-mGFP-P2A-Puro (PS100093)

Sgfl-Mlul


E. coli Selection: Chloramphenicol (34 ug/mL)

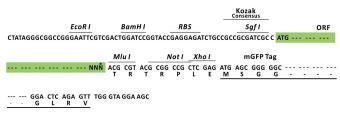
ORF Nucleotide The ORF insert of this clone is exactly the same as(RC207215).

Sequence:

:

Restriction Sites: Cloning Scheme:





<sup>\*</sup> The last codon before the Stop codon of the ORF.

ACCN: NM\_002822

ORF Size: 1152 bp





#### PTK9 (TWF1) (NM\_002822) Human Tagged Lenti ORF Clone - RC207215L4

**OTI Disclaimer:** The molecular sequence of this clone aligns with the gene accession number as a point of

reference only. However, individual transcript sequences of the same gene can differ through naturally occurring variations (e.g. polymorphisms), each with its own valid existence. This clone is substantially in agreement with the reference, but a complete review of all prevailing

variants is recommended prior to use. More info

**OTI Annotation:** This clone was engineered to express the complete ORF with an expression tag. Expression

varies depending on the nature of the gene.

**Components:** The ORF clone is ion-exchange column purified and shipped in a 2D barcoded Matrix tube

containing 10ug of transfection-ready, dried plasmid DNA (reconstitute with 100 ul of water).

**Reconstitution Method:** 1. Centrifuge at 5,000xg for 5min.

2. Carefully open the tube and add 100ul of sterile water to dissolve the DNA.

3. Close the tube and incubate for 10 minutes at room temperature.

4. Briefly vortex the tube and then do a quick spin (less than 5000xg) to concentrate the liquid

at the bottom.

5. Store the suspended plasmid at -20°C. The DNA is stable for at least one year from date of

shipping when stored at -20°C.

RefSeq: <u>NM 002822.3</u>, <u>NP 002813.2</u>

 RefSeq Size:
 3062 bp

 RefSeq ORF:
 1053 bp

 Locus ID:
 5756

 UniProt ID:
 Q12792

Cytogenetics: 12q12

Domains:

**Protein Families:** Druggable Genome, Protein Kinase

ADF

**MW:** 43.9 kDa

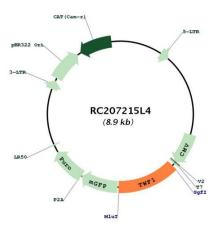
**Gene Summary:** This gene encodes twinfilin, an actin monomer-binding protein conserved from yeast to

mammals. Studies of the mouse counterpart suggest that this protein may be an actin monomer-binding protein, and its localization to cortical G-actin-rich structures may be

regulated by the small GTPase RAC1. [provided by RefSeq, Jul 2008]



## **Product images:**



Circular map for RC207215L4