

Product datasheet for RC207012L4

OriGene Technologies, Inc.

9620 Medical Center Drive, Ste 200 Rockville, MD 20850, US Phone: +1-888-267-4436 https://www.origene.com techsupport@origene.com EU: info-de@origene.com CN: techsupport@origene.cn

TCCR (IL27RA) (NM 004843) Human Tagged Lenti ORF Clone

Product data:

Product Type: Expression Plasmids

Product Name: TCCR (IL27RA) (NM_004843) Human Tagged Lenti ORF Clone

Tag: mGFP Symbol: TCCR

Synonyms: CRL1; IL-27RA; IL27R; TCCR; WSX1; zcytor1

Mammalian Cell Puromycin

Selection:

Vector: pLenti-C-mGFP-P2A-Puro (PS100093)


E. coli Selection: Chloramphenicol (34 ug/mL)

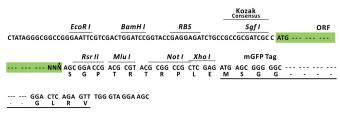
ORF Nucleotide The ORF insert of this clone is exactly the same as(RC207012).

Sequence:

Restriction Sites: Sgfl-Rsrll

Cloning Scheme:





^{*} The last codon before the Stop codon of the ORF

ACCN: NM_004843

ORF Size: 1908 bp





TCCR (IL27RA) (NM_004843) Human Tagged Lenti ORF Clone - RC207012L4

OTI Disclaimer: The molecular sequence of this clone aligns with the gene accession number as a point of

reference only. However, individual transcript sequences of the same gene can differ through naturally occurring variations (e.g. polymorphisms), each with its own valid existence. This clone is substantially in agreement with the reference, but a complete review of all prevailing

variants is recommended prior to use. More info

OTI Annotation: This clone was engineered to express the complete ORF with an expression tag. Expression

varies depending on the nature of the gene.

Components: The ORF clone is ion-exchange column purified and shipped in a 2D barcoded Matrix tube

containing 10ug of transfection-ready, dried plasmid DNA (reconstitute with 100 ul of water).

Reconstitution Method: 1. Centrifuge at 5,000xg for 5min.

2. Carefully open the tube and add 100ul of sterile water to dissolve the DNA.

3. Close the tube and incubate for 10 minutes at room temperature.

4. Briefly vortex the tube and then do a quick spin (less than 5000xg) to concentrate the liquid

at the bottom.

5. Store the suspended plasmid at -20°C. The DNA is stable for at least one year from date of

shipping when stored at -20°C.

RefSeq: <u>NM 004843.2</u>

 RefSeq Size:
 3258 bp

 RefSeq ORF:
 1911 bp

 Locus ID:
 9466

UniProt ID: Q6UWB1

Cytogenetics: 19p13.12

Domains: FN3

Protein Families: Druggable Genome, Transmembrane

MW: 69.5 kDa

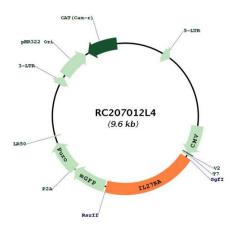
Gene Summary: In mice, CD4+ helper T-cells differentiate into type 1 (Th1) cells, which are critical for cell-

mediated immunity, predominantly under the influence of IL12. Also, IL4 influences their differentiation into type 2 (Th2) cells, which are critical for most antibody responses. Mice deficient in these cytokines, their receptors, or associated transcription factors have impaired, but are not absent of, Th1 or Th2 immune responses. This gene encodes a protein which is similar to the mouse T-cell cytokine receptor Tccr at the amino acid level, and is predicted to

be a glycosylated transmembrane protein. [provided by RefSeq, Jul 2008]



Product images:



Circular map for RC207012L4