

Product datasheet for RC206939L4

9620 Medical Center Drive, Ste 200 Rockville, MD 20850, US Phone: +1-888-267-4436 https://www.origene.com techsupport@origene.com

OriGene Technologies, Inc.

EU: info-de@origene.com CN: techsupport@origene.cn

TSPYL5 (NM_033512) Human Tagged Lenti ORF Clone

Product data:

Product Type: Expression Plasmids

Product Name: TSPYL5 (NM_033512) Human Tagged Lenti ORF Clone

Tag: mGFP Symbol: TSPYL5

Mammalian Cell Puromycin

Selection:

Vector: pLenti-C-mGFP-P2A-Puro (PS100093)

E. coli Selection: Chloramphenicol (34 ug/mL)

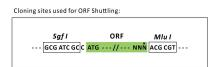
ORF Nucleotide The ORF insert of this ci


Sequence:

The ORF insert of this clone is exactly the same as(RC206939).

Restriction Sites: Sgfl-Mlul

Cloning Scheme:





* The last codon before the Stop codon of the ORF.

ACCN: NM_033512 **ORF Size:** 1251 bp





TSPYL5 (NM_033512) Human Tagged Lenti ORF Clone - RC206939L4

OTI Disclaimer: The molecular sequence of this clone aligns with the gene accession number as a point of

reference only. However, individual transcript sequences of the same gene can differ through naturally occurring variations (e.g. polymorphisms), each with its own valid existence. This clone is substantially in agreement with the reference, but a complete review of all prevailing

variants is recommended prior to use. More info

OTI Annotation: This clone was engineered to express the complete ORF with an expression tag. Expression

varies depending on the nature of the gene.

Components: The ORF clone is ion-exchange column purified and shipped in a 2D barcoded Matrix tube

containing 10ug of transfection-ready, dried plasmid DNA (reconstitute with 100 ul of water).

Reconstitution Method: 1. Centrifuge at 5,000xg for 5min.

2. Carefully open the tube and add 100ul of sterile water to dissolve the DNA.

3. Close the tube and incubate for 10 minutes at room temperature.

4. Briefly vortex the tube and then do a quick spin (less than 5000xg) to concentrate the liquid

at the bottom.

5. Store the suspended plasmid at -20°C. The DNA is stable for at least one year from date of

shipping when stored at -20°C.

RefSeq: <u>NM 033512.2</u>

 RefSeq Size:
 4478 bp

 RefSeq ORF:
 1254 bp

 Locus ID:
 85453

 UniProt ID:
 Q86VY4

Cytogenetics: 8q22.1 MW: 45 kDa

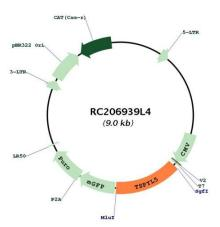
Gene Summary: Involved in modulation of cell growth and cellular response to gamma radiation probably via

regulation of the Akt signaling pathway. Involved in regulation of p53/TP53. Suppresses p53/TP53 protein levels and promotes its ubiquitination; the function is dependent on USP7 and independent on MDM2. Proposed to displace p53/TP53 from interaction with USP7.

[UniProtKB/Swiss-Prot Function]



Product images:



Circular map for RC206939L4