

Product datasheet for RC206838L1

9620 Medical Center Drive, Ste 200 Rockville, MD 20850, US Phone: +1-888-267-4436 https://www.origene.com techsupport@origene.com

OriGene Technologies, Inc.

EU: info-de@origene.com CN: techsupport@origene.cn

NEI3 (NEIL3) (NM_018248) Human Tagged Lenti ORF Clone

Product data:

Product Type: Expression Plasmids

Product Name: NEI3 (NEIL3) (NM 018248) Human Tagged Lenti ORF Clone

Tag: Myc-DDK

Symbol: NEI3

Synonyms: FGP2; FPG2; hFPG2; hNEI3; XEI3; ZGRF3

Mammalian Cell None

Selection:

Vector:pLenti-C-Myc-DDK (PS100064)E. coli Selection:Chloramphenicol (34 ug/mL)

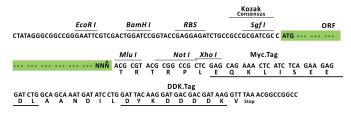
ORF Nucleotide The ORF insert of this clone is exactly the same as(RC206838).

Sequence:

Restriction Sites: Sgfl-Mlul

Cloning Scheme:





^{*} The last codon before the Stop codon of the ORF.

ACCN: NM_018248

ORF Size: 1815 bp





NEI3 (NEIL3) (NM_018248) Human Tagged Lenti ORF Clone - RC206838L1

OTI Disclaimer: The molecular sequence of this clone aligns with the gene accession number as a point of

reference only. However, individual transcript sequences of the same gene can differ through naturally occurring variations (e.g. polymorphisms), each with its own valid existence. This clone is substantially in agreement with the reference, but a complete review of all prevailing

variants is recommended prior to use. More info

OTI Annotation: This clone was engineered to express the complete ORF with an expression tag. Expression

varies depending on the nature of the gene.

Components: The ORF clone is ion-exchange column purified and shipped in a 2D barcoded Matrix tube

containing 10ug of transfection-ready, dried plasmid DNA (reconstitute with 100 ul of water).

Reconstitution Method: 1. Centrifuge at 5,000xg for 5min.

2. Carefully open the tube and add 100ul of sterile water to dissolve the DNA.

3. Close the tube and incubate for 10 minutes at room temperature.

4. Briefly vortex the tube and then do a quick spin (less than 5000xg) to concentrate the liquid

at the bottom.

5. Store the suspended plasmid at -20°C. The DNA is stable for at least one year from date of

shipping when stored at -20°C.

RefSeq: <u>NM 018248.1</u>

 RefSeq Size:
 2402 bp

 RefSeq ORF:
 1818 bp

 Locus ID:
 55247

 UniProt ID:
 Q8TAT5

 Cytogenetics:
 4q34.3

Domains: Fapy_DNA_glyco, zf-RanBP

Protein Families: Druggable Genome
Protein Pathways: Base excision repair

MW: 68 kDa

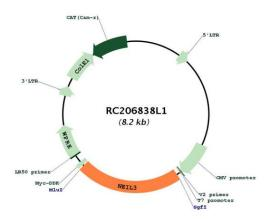
Gene Summary: NEIL3 belongs to a class of DNA glycosylases homologous to the bacterial Fpg/Nei family.

These glycosylases initiate the first step in base excision repair by cleaving bases damaged by reactive oxygen species and introducing a DNA strand break via the associated lyase reaction

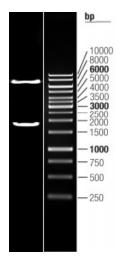
(Bandaru et al., 2002 [PubMed 12509226]).[supplied by OMIM, Mar 2008]



Product images:



Circular map for RC206838L1



Double digestion of RC206838L1 using Sgfl and Mlul $\,$