

Product datasheet for RC206755L4

OriGene Technologies, Inc.

9620 Medical Center Drive, Ste 200 Rockville, MD 20850, US Phone: +1-888-267-4436 https://www.origene.com techsupport@origene.com EU: info-de@origene.com CN: techsupport@origene.cn

Parvin gamma (PARVG) (NM_022141) Human Tagged Lenti ORF Clone

Product data:

Product Type: Expression Plasmids

Product Name: Parvin gamma (PARVG) (NM_022141) Human Tagged Lenti ORF Clone

Tag: mGFP

Symbol: Parvin gamma

Mammalian Cell Puromycin

Selection:

Vector:

pLenti-C-mGFP-P2A-Puro (PS100093)

E. coli Selection: Chloramphenicol (34 ug/mL)

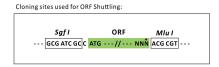
ORF Nucleotide


The ORF insert of this clone is exactly the same as(RC206755).

Sequence:

Restriction Sites: Sgfl-Mlul

Cloning Scheme:





^{*} The last codon before the Stop codon of the ORF.

ACCN: NM_022141

ORF Size: 993 bp



Parvin gamma (PARVG) (NM_022141) Human Tagged Lenti ORF Clone - RC206755L4

OTI Disclaimer: The molecular sequence of this clone aligns with the gene accession number as a point of

reference only. However, individual transcript sequences of the same gene can differ through naturally occurring variations (e.g. polymorphisms), each with its own valid existence. This clone is substantially in agreement with the reference, but a complete review of all prevailing

variants is recommended prior to use. More info

OTI Annotation: This clone was engineered to express the complete ORF with an expression tag. Expression

varies depending on the nature of the gene.

Components: The ORF clone is ion-exchange column purified and shipped in a 2D barcoded Matrix tube

containing 10ug of transfection-ready, dried plasmid DNA (reconstitute with 100 ul of water).

Reconstitution Method: 1. Centrifuge at 5,000xg for 5min.

2. Carefully open the tube and add 100ul of sterile water to dissolve the DNA.

3. Close the tube and incubate for 10 minutes at room temperature.

4. Briefly vortex the tube and then do a quick spin (less than 5000xg) to concentrate the liquid

at the bottom.

5. Store the suspended plasmid at -20°C. The DNA is stable for at least one year from date of

shipping when stored at -20°C.

RefSeq: <u>NM 022141.4</u>

 RefSeq Size:
 3535 bp

 RefSeq ORF:
 996 bp

 Locus ID:
 64098

 UniProt ID:
 Q9HBIO

 Cytogenetics:
 22q13.31

Domains: CH

Protein Pathways: Adherens junction, Arrhythmogenic right ventricular cardiomyopathy (ARVC), Dilated

cardiomyopathy, Focal adhesion, Hypertrophic cardiomyopathy (HCM), Leukocyte transendothelial migration, Pathogenic Escherichia coli infection, Regulation of actin

cytoskeleton, Tight junction, Vibrio cholerae infection, Viral myocarditis

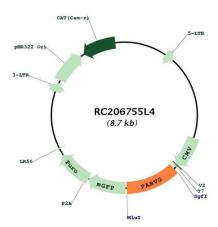
MW: 37.5 kDa

Gene Summary: Members of the parvin family, including PARVG, are actin-binding proteins associated with

focal contacts.[supplied by OMIM, Aug 2004]



Product images:



Circular map for RC206755L4