

Product datasheet for RC206341L4

OriGene Technologies, Inc.

9620 Medical Center Drive, Ste 200 Rockville, MD 20850, US Phone: +1-888-267-4436 https://www.origene.com techsupport@origene.com EU: info-de@origene.com CN: techsupport@origene.cn

Zfp219 (ZNF219) (NM_016423) Human Tagged Lenti ORF Clone

Product data:

Product Type: Expression Plasmids

Product Name: Zfp219 (ZNF219) (NM_016423) Human Tagged Lenti ORF Clone

Tag:mGFPSymbol:Zfp219Synonyms:ZFP219

Mammalian Cell Selection:

Puromycin

Vector: pLenti-C-mGFP-P2A-Puro (PS100093)

E. coli Selection: Chloramphenicol (34 ug/mL)


ORF Nucleotide

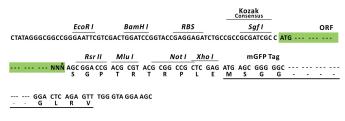
The ORF insert of this clone is exactly the same as(RC206341).

Sequence:

Restriction Sites: Sgfl-Rsrll

Cloning Scheme:





^{*} The last codon before the Stop codon of the ORF

ACCN: NM_016423

ORF Size: 2166 bp





Zfp219 (ZNF219) (NM_016423) Human Tagged Lenti ORF Clone - RC206341L4

OTI Disclaimer: The molecular sequence of this clone aligns with the gene accession number as a point of

reference only. However, individual transcript sequences of the same gene can differ through naturally occurring variations (e.g. polymorphisms), each with its own valid existence. This clone is substantially in agreement with the reference, but a complete review of all prevailing

variants is recommended prior to use. More info

OTI Annotation: This clone was engineered to express the complete ORF with an expression tag. Expression

varies depending on the nature of the gene.

Components: The ORF clone is ion-exchange column purified and shipped in a 2D barcoded Matrix tube

containing 10ug of transfection-ready, dried plasmid DNA (reconstitute with 100 ul of water).

Reconstitution Method: 1. Centrifuge at 5,000xg for 5min.

2. Carefully open the tube and add 100ul of sterile water to dissolve the DNA.

3. Close the tube and incubate for 10 minutes at room temperature.

4. Briefly vortex the tube and then do a quick spin (less than 5000xg) to concentrate the liquid

at the bottom.

5. Store the suspended plasmid at -20°C. The DNA is stable for at least one year from date of

shipping when stored at -20°C.

RefSeq: <u>NM 016423.1</u>

 RefSeq Size:
 3098 bp

 RefSeq ORF:
 2169 bp

 Locus ID:
 51222

 UniProt ID:
 Q9P2Y4

 Cytogenetics:
 14q11.2

Protein Families: Transcription Factors

MW: 76.9 kDa

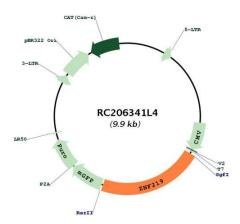
Gene Summary: This gene is a member of the Kruppel-like zinc finger gene family. The encoded protein

functions as a transcriptional repressor of the high mobility group nucleosome binding domain 1 protein, which is associated with transcriptionally active chromatin. [provided by

RefSeq, Apr 2017]



Product images:



Circular map for RC206341L4