

Product datasheet for RC205708L3

OriGene Technologies, Inc.

9620 Medical Center Drive, Ste 200 Rockville, MD 20850, US Phone: +1-888-267-4436 https://www.origene.com techsupport@origene.com EU: info-de@origene.com CN: techsupport@origene.cn

Adipose Triglyceride Lipase (PNPLA2) (NM_020376) Human Tagged Lenti ORF Clone

Product data:

Product Type: Expression Plasmids

Product Name: Adipose Triglyceride Lipase (PNPLA2) (NM_020376) Human Tagged Lenti ORF Clone

Tag: Myc-DDK

Symbol: Adipose Triglyceride Lipase

Synonyms: 1110001C14Rik; ATGL; FP17548; iPLA2zeta; PEDF-R; TTS-2.2; TTS2

Mammalian Cell

Selection:

Puromycin

Vector: pLenti-C-Myc-DDK-P2A-Puro (PS100092)

E. coli Selection: Chloramphenicol (34 ug/mL)

ORF Nucleotide

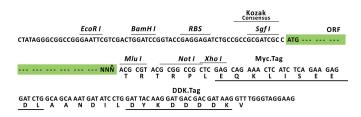
The ORF insert of this clone is exactly the same as(RC205708).

Sequence:

Restriction Sites: Sgfl-Mlul

Cloning Scheme:





^{*} The last codon before the Stop codon of the ORF.

ACCN: NM_020376

ORF Size: 1512 bp



Adipose Triglyceride Lipase (PNPLA2) (NM_020376) Human Tagged Lenti ORF Clone - RC205708L3

OTI Disclaimer: The molecular sequence of this clone aligns with the gene accession number as a point of

reference only. However, individual transcript sequences of the same gene can differ through naturally occurring variations (e.g. polymorphisms), each with its own valid existence. This clone is substantially in agreement with the reference, but a complete review of all prevailing

variants is recommended prior to use. More info

OTI Annotation: This clone was engineered to express the complete ORF with an expression tag. Expression

varies depending on the nature of the gene.

Components: The ORF clone is ion-exchange column purified and shipped in a 2D barcoded Matrix tube

containing 10ug of transfection-ready, dried plasmid DNA (reconstitute with 100 ul of water).

Reconstitution Method: 1. Centrifuge at 5,000xg for 5min.

2. Carefully open the tube and add 100ul of sterile water to dissolve the DNA.

3. Close the tube and incubate for 10 minutes at room temperature.

4. Briefly vortex the tube and then do a quick spin (less than 5000xg) to concentrate the liquid

at the bottom.

5. Store the suspended plasmid at -20°C. The DNA is stable for at least one year from date of

shipping when stored at -20°C.

RefSeq: NM 020376.2, NP 065109.1

 RefSeq Size:
 2443 bp

 RefSeq ORF:
 1515 bp

 Locus ID:
 57104

 UniProt ID:
 Q96AD5

 Cytogenetics:
 11p15.5

Protein Families: Transmembrane

MW: 55.3 kDa

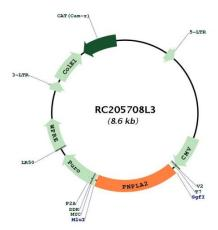
Gene Summary: This gene encodes an enzyme which catalyzes the first step in the hydrolysis of triglycerides

in adipose tissue. Mutations in this gene are associated with neutral lipid storage disease with

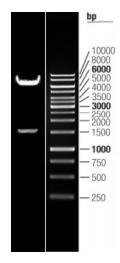
myopathy. [provided by RefSeq, Jul 2010]



Product images:



Circular map for RC205708L3



Double digestion of RC205708L3 using Sgfl and Mlul