

Product datasheet for RC205705L1

9620 Medical Center Drive, Ste 200 Rockville, MD 20850, US Phone: +1-888-267-4436 https://www.origene.com techsupport@origene.com

OriGene Technologies, Inc.

EU: info-de@origene.com CN: techsupport@origene.cn

AGTRAP (NM_001040194) Human Tagged Lenti ORF Clone

Product data:

Product Type: Expression Plasmids

Product Name: AGTRAP (NM_001040194) Human Tagged Lenti ORF Clone

Tag:Myc-DDKSymbol:AGTRAPSynonyms:ATRAP

Mammalian Cell None

Selection:

Vector:pLenti-C-Myc-DDK (PS100064)E. coli Selection:Chloramphenicol (34 ug/mL)

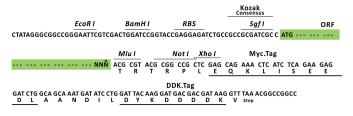
ORF Nucleotide The ORF insert of this clone is exactly the same as(RC205705).

Sequence:

Restriction Sites: Sgfl-Mlul

Cloning Scheme:





st The last codon before the Stop codon of the ORF.

ACCN: NM_001040194

ORF Size: 456 bp





AGTRAP (NM_001040194) Human Tagged Lenti ORF Clone - RC205705L1

OTI Disclaimer: The molecular sequence of this clone aligns with the gene accession number as a point of

reference only. However, individual transcript sequences of the same gene can differ through naturally occurring variations (e.g. polymorphisms), each with its own valid existence. This clone is substantially in agreement with the reference, but a complete review of all prevailing

variants is recommended prior to use. More info

OTI Annotation: This clone was engineered to express the complete ORF with an expression tag. Expression

varies depending on the nature of the gene.

Components: The ORF clone is ion-exchange column purified and shipped in a 2D barcoded Matrix tube

containing 10ug of transfection-ready, dried plasmid DNA (reconstitute with 100 ul of water).

Reconstitution Method: 1. Centrifuge at 5,000xg for 5min.

2. Carefully open the tube and add 100ul of sterile water to dissolve the DNA.

3. Close the tube and incubate for 10 minutes at room temperature.

4. Briefly vortex the tube and then do a quick spin (less than 5000xg) to concentrate the liquid

at the bottom.

5. Store the suspended plasmid at -20°C. The DNA is stable for at least one year from date of

shipping when stored at -20°C.

RefSeq: <u>NM 001040194.1</u>, <u>NP 001035284.1</u>

 RefSeq Size:
 1179 bp

 RefSeq ORF:
 459 bp

 Locus ID:
 57085

 UniProt ID:
 Q6RW13

Cytogenetics: 1p36.22

Protein Families: Druggable Genome, Transmembrane

MW: 16.7 kDa

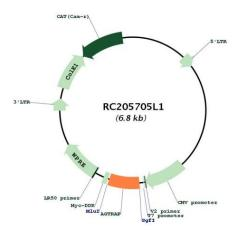
Gene Summary: This gene encodes a transmembrane protein localized to the plasma membrane and

perinuclear vesicular structures. The gene product interacts with the angiotensin II type I receptor and negatively regulates angiotensin II signaling. Alternative splicing of this gene generates multiple transcript variants encoding different isoforms. [provided by RefSeq, Jul

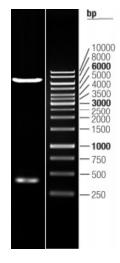
2008]



Product images:



Circular map for RC205705L1



Double digestion of RC205705L1 using Sgfl and Mlul