

## Product datasheet for RC205677L4

#### OriGene Technologies, Inc.

9620 Medical Center Drive, Ste 200 Rockville, MD 20850, US Phone: +1-888-267-4436 https://www.origene.com techsupport@origene.com EU: info-de@origene.com CN: techsupport@origene.cn

## Osteoprotegerin (TNFRSF11B) (NM\_002546) Human Tagged Lenti ORF Clone

#### **Product data:**

**Product Type:** Expression Plasmids

Product Name: Osteoprotegerin (TNFRSF11B) (NM 002546) Human Tagged Lenti ORF Clone

Tag: mGFP

Symbol: Osteoprotegerin

Synonyms: OCIF; OPG; PDB5; TR1

Mammalian Cell

Selection:

**Vector:** pLenti-C-mGFP-P2A-Puro (PS100093)

Puromycin

E. coli Selection: Chloramphenicol (34 ug/mL)

**ORF Nucleotide** 

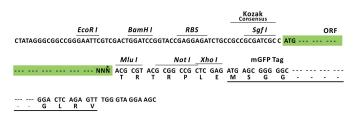
The ORF insert of this clone is exactly the same as(RC205677).

Sequence:

**Restriction Sites:** Sgfl-Mlul

**Cloning Scheme:** 





<sup>\*</sup> The last codon before the Stop codon of the ORF

**ACCN:** NM\_002546

ORF Size: 1203 bp





### Osteoprotegerin (TNFRSF11B) (NM\_002546) Human Tagged Lenti ORF Clone - RC205677L4

**OTI Disclaimer:** The molecular sequence of this clone aligns with the gene accession number as a point of

reference only. However, individual transcript sequences of the same gene can differ through naturally occurring variations (e.g. polymorphisms), each with its own valid existence. This clone is substantially in agreement with the reference, but a complete review of all prevailing

variants is recommended prior to use. More info

**OTI Annotation:** This clone was engineered to express the complete ORF with an expression tag. Expression

varies depending on the nature of the gene.

**Components:** The ORF clone is ion-exchange column purified and shipped in a 2D barcoded Matrix tube

containing 10ug of transfection-ready, dried plasmid DNA (reconstitute with 100 ul of water).

**Reconstitution Method:** 1. Centrifuge at 5,000xg for 5min.

2. Carefully open the tube and add 100ul of sterile water to dissolve the DNA.

3. Close the tube and incubate for 10 minutes at room temperature.

4. Briefly vortex the tube and then do a quick spin (less than 5000xg) to concentrate the liquid

at the bottom.

5. Store the suspended plasmid at -20°C. The DNA is stable for at least one year from date of

shipping when stored at -20°C.

**RefSeq:** <u>NM 002546.2</u>

 RefSeq Size:
 2354 bp

 RefSeq ORF:
 1206 bp

 Locus ID:
 4982

 UniProt ID:
 000300

Cytogenetics: 8q24.12

Protein Families: Druggable Genome, Secreted Protein
Protein Pathways: Cytokine-cytokine receptor interaction

**MW:** 46 kDa

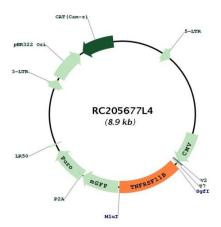
**Gene Summary:** The protein encoded by this gene is a member of the TNF-receptor superfamily. This protein

is an osteoblast-secreted decoy receptor that functions as a negative regulator of bone resorption. This protein specifically binds to its ligand, osteoprotegerin ligand, both of which are key extracellular regulators of osteoclast development. Studies of the mouse counterpart also suggest that this protein and its ligand play a role in lymph-node organogenesis and vascular calcification. Alternatively spliced transcript variants of this gene have been reported,

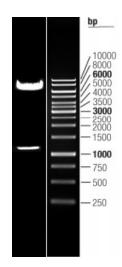
but their full length nature has not been determined. [provided by RefSeq, Jul 2008]



# **Product images:**



Circular map for RC205677L4



Double digestion of RC205677L4 using Sgfl and Mlul